General Contractor Starter Pack User Guide

UPDATED ON 5/30/2018

PlanSwift

Authored by: Dave Hansen



Contents

Overview	
Purchasing and Installation	5
Purchasing Plugins	5
Installation and Uninstallation	5
Features	5
How To	7
How to: Copy and Paste an Assembly	7
How to: Copy and Paste Parts	11
How to: Drag and Drop Parts	15
FAQ	17
Compendium	18
General Contractor – 01 General Requirements	18
General Contractor – 02 Existing Conditions	19
General Contractor – 03 Concrete	20
General Contractor – 04 Masonry	22
General Contractor – 05 Metals	23
General Contractor – 06 Wood, Plastics, and Composites	25
General Contractor – 07 Thermal and Moisture Protection	28
General Contractor – 08 Openings	31
General Contractor – 09 Finishes	32
General Contractor – 10 Specialties	35
General Contractor – 11 Equipment	36
General Contractor – 12 Furnishings	37
General Contractor – 13 Special Construction	38
General Contractor – 14 Conveying Equipment	38
General Contractor – 21 Fire Suppression	39
General Contractor – 22 Plumbing	40
General Contractor – 23 HVAC	41
General Contractor – 25 Integrated Automation	42
General Contractor – 26 Electrical	42

General Contractor – 27 Communications	44
General Contractor – 28 Electronic Safety and Security	45
General Contractor – 31 Earthwork	
General Contractor – 32 Exterior Improvements	47
General Contractor – 33 Utilities	49
General Contractor – Integrated Advanced Assemblies	50

Overview

This guide will assist you in properly using the tools and features found within the General Contractor Starter Pack. It is designed for use with PlanSwift® Takeoff and Estimating Software. This guide is not meant to be a step-by-step "walk through" document, although it can be used as a reference for getting the work done. If you encounter technical difficulty, consult this guide (including the <u>FAQ</u> section of this user manual) or contact the Technical Support Department at:

PlanSwift® Technical Support <u>support@PlanSwift.com</u> 1-888-752-6794 Ext. 2

PlanSwift also offers additional training. For training options, contact the Training Department at:

PlanSwift® Training Department <u>training@PlanSwift.com</u>

1-888-752-6794 Ext. 6

Purchasing and Installation

Purchasing Plugins

If you need to purchase PlanSwift or a plugin product, contact the Sales Department at:

PlanSwift® Sales sales@PlanSwift.com 1-888-752-6794 Ext. 1

Installation and Uninstallation

Installing and uninstalling starter packs is simple. For installing them, click on the Import Plugin Package icon (arrow 1 in Figure 1) from the PlanSwift Main Ribbon-bar **Plugin** tab (arrow 3 of Figure 1) and follow the prompts from there. For uninstalling, click on the Uninstall Plugin (arrow 2 in Figure 1) and follow those prompts.

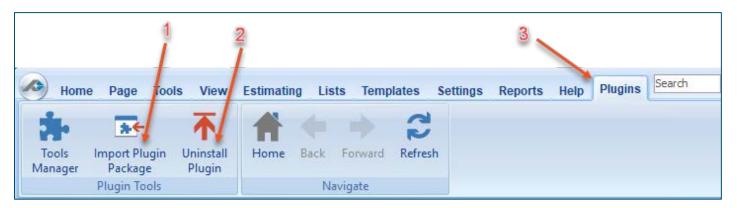


Figure 1

Features

The General Contractor Starter Pack includes the following general categories:

01 General Requirements

02 Existing Conditions

03 Concrete

04 Masonry

- 05 Metals
- 06 Wood, Plastics, and Composites
- <u>07 Thermal and Moisture Protection</u>
- 08 Openings
- 09 Finishes
- **10 Specialties**
- 11 Equipment
- 12 Furnishings
- 13 Special Construction
- 14 Conveying Equipment
- 21 Fire Suppression
- 22 Plumbing
- 23 HVAC
- **25 Integrated Automation**
- 26 Electrical
- **27 Communications**
- 28 Electronic Safety and Security
- 31 Earthwork
- 32 Exterior Improvements
- 33 Utilities
- **Integrated Advanced Assemblies**

These are listed in the Templates tab of PlanSwift. The parts and assemblies are also listed in the <u>Compendium</u> at the end of this guide. With these General Contractor assemblies and parts, PlanSwift users can easily customize assemblies and parts for later use. Starter Packs contain a large library of prebuilt templates, parts and assemblies. Modifying the library of parts and assemblies for any Starter Pack allows users the ability to customize their Templates to their specific needs. Users will save countless hours of setup by utilizing a Starter Pack as their starting point for building custom parts and assemblies. The instructions below will guide new users through the basics of modifying parts and assemblies. We highly recommend purchasing a training package for accelerated learning and faster customization.

How To

How to: Copy and Paste an Assembly

The purpose of copying and pasting an assembly is to allow the user to copy and then modify the assembly for later use. As an example, you may want two different assemblies: one might include a part, and another might have an alternative part or not include that part at all. By copying one assembly and then modifying and renaming the copy (for easy identification), you can have two different assemblies available, allowing for easier and faster takeoffs. Figure 2 shows the **Templates Tab** (arrow 1) and the **Area Takeoff Item Example 1** assembly (arrow 2). If you want to add another assembly but with no **Material 3**, then you would click on the assembly you want to copy (arrow 2), click on **Copy** (arrow 3), and then click on **Paste** (arrow 4).

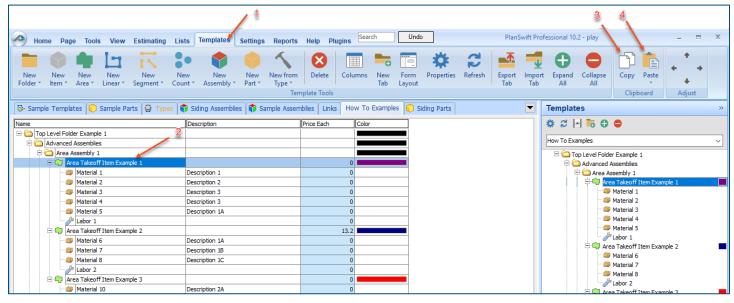


Figure 2

Figure 3 shows the original (arrows 1) and new **Area Takeoff Item Example 1** assembly (arrow 2). To delete the **Material 3** (arrow 3) from the newly created **Area Takeoff Item Example 1** assembly (arrow 2), click on **Material 3** (arrow 3), click on **Delete** (arrow 4), and click on **OK** in the popup window to confirm the deletion.

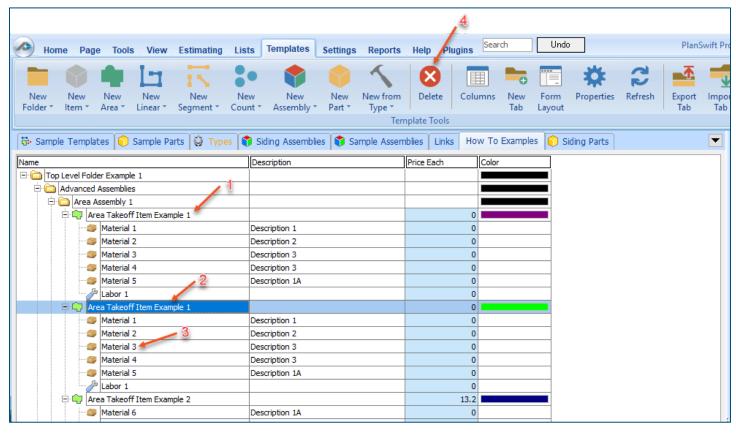


Figure 3

Figure 4 now shows the two assemblies, one with (arrow 1) and one without (arrow 2) the Material 3 item. You can now change the description of the duplicated Area Takeoff Item Example 1 (arrow 3) without the Material 3 item by double-clicking the duplicate Area Takeoff Item Example 1 (arrow 3).

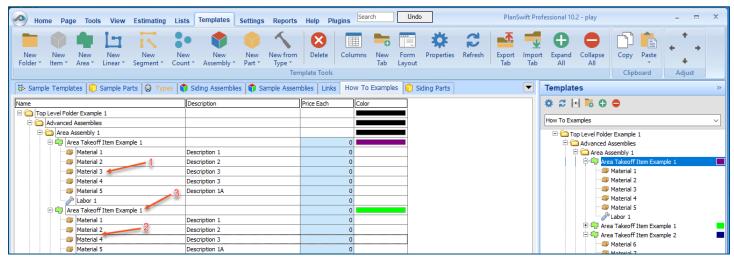


Figure 4

This opens the **Properties** – [Area Takeoff Item Example 1] window (Figure 5) where you can change the assembly's name to something like Area Takeoff Item Example 1—No Material 3 to make it easier to identify.

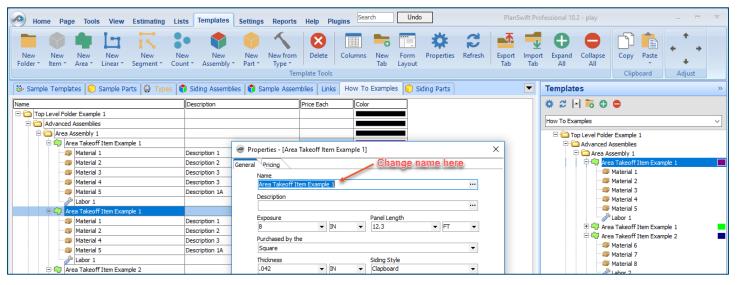


Figure 5

Click on **Ok** in the **Properties** window after you have entered the name. Figure 6 shows the new name.

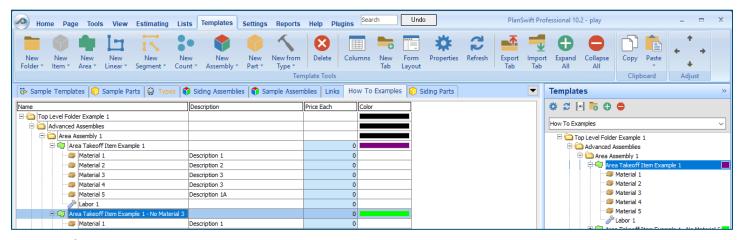


Figure 6

To perform a takeoff with the **Area Takeoff Item Example 1—No Material 3** assembly, go to the takeoff page, click on the green **Record Button** (see the arrow in Figure 7) in the **Templates** sidebar window, and then proceed to do your takeoff.

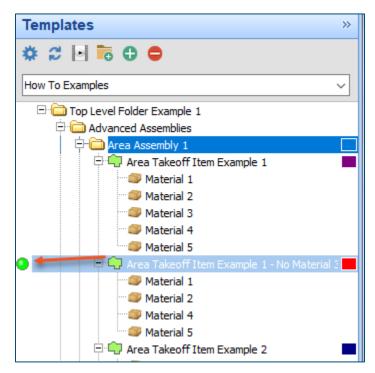


Figure 7

Disclaimer

Any modifications that a user makes to a Starter Pack should always be tested and verified by that user to ensure quantities and calculations are accurate. PlanSwift cannot verify the accuracy of modifications made to templates, parts and assemblies by the user.

How to: Copy and Paste Parts

Copying and pasting parts is handled similarly to copying and pasting an assembly. If, for instance, you want to move Material 6 in Area Takeoff Item Example 2 to Area Takeoff Item Example 1, click on Material 6 (arrow 1), then click on copy (arrow 2) as shown in Figure 8.

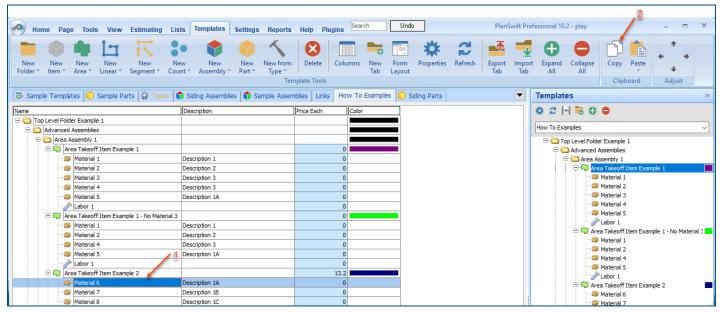


Figure 8

There are now two ways to paste the part. The first is to paste it at the same hierarchical level of a selected item, and the second is to paste it as a sub-item of a selected item. Figure 9 shows the **Paste** button. Clicking on the top portion of the button pastes the part at the same hierarchical level of a selected item. Clicking on the bottom (down-arrow) part of the button, then selecting **As Sub-Item** pastes the part as a sub-item of the selected item.

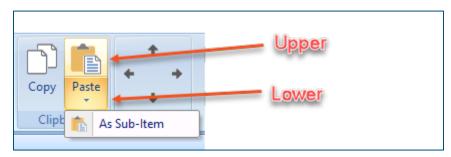


Figure 9

Click on **Area Takeoff Item Example 1**, then click on the top part of **Paste**. As shown in Figure 10, **Material 6** gets pasted at the same hierarchical level as **Area Takeoff Item Example 1**.

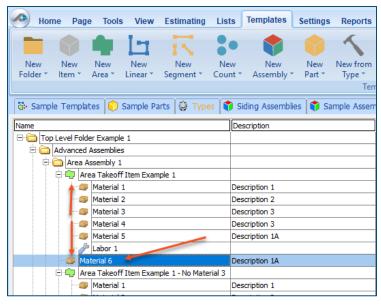


Figure 10

If you had selected the lower part of the **Paste** button, then **Material 6** would be a sub-item of **Area Takeoff Item Example 1**. Figure 11 shows **Material 6** as a sub-item.

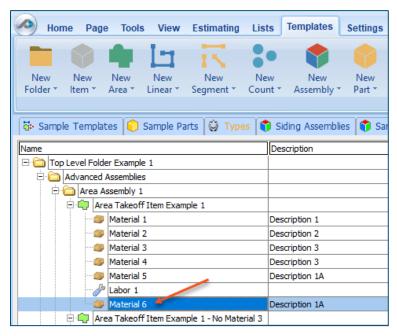


Figure 11

Another way to adjust the hierarchy of an item, such as **Material 6**, is to use the Main Ribbon bar arrow **Adjust** keys (Figure 12).

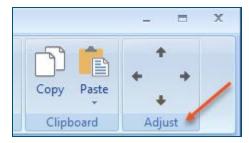


Figure 12

The left and right **Adjust** arrows move the item left and right (up or down) in the hierarchy, and the up and down **Adjust** arrows keys moves the item higher and lower in the list of items.

A shortcut to the **Copy** and **Paste** and **Past as Sub-Item** selections is available with a right-click menu. Figure 13 shows the **Copy**, **Paste**, and **Paste As Sub-Item** options on the right-click menu when **Material 6** is right-clicked on.

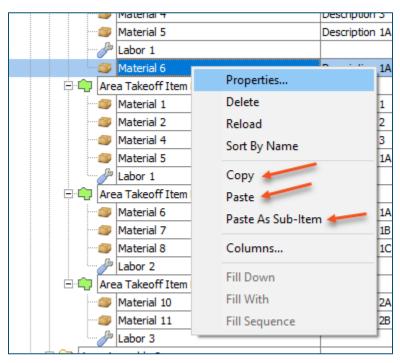


Figure 13

Double-clicking on **Material 6** allows you to change the name of the item and alter other properties of the item (Figure 14). To change the name of **Material 6**, double-click on the **Material 6** name, type the new name, and click on **Ok**.

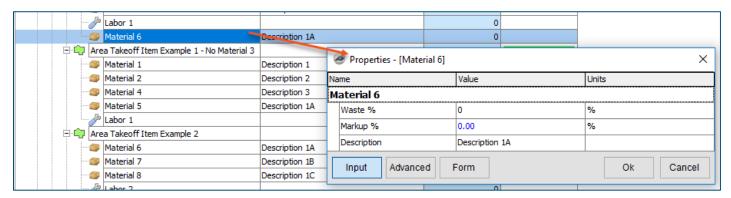


Figure 14

Figure 15 shows Material 6 renamed to Material 6A.

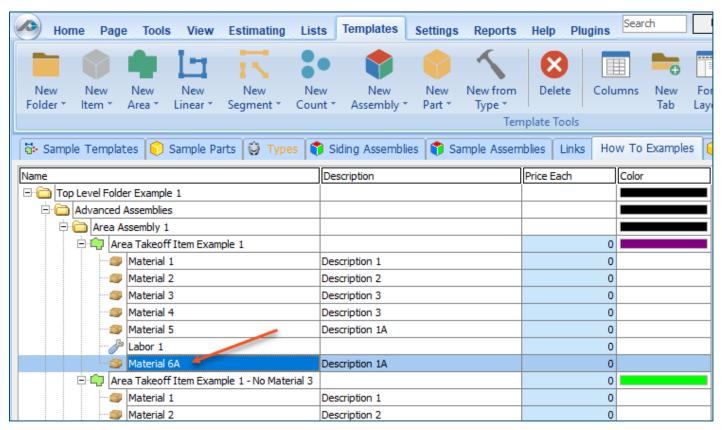


Figure 15

Disclaimer

Any modifications that a user makes to a Starter Pack should always be tested and verified by that user to ensure quantities and calculations are accurate. PlanSwift cannot verify the accuracy of modifications made to templates, parts and assemblies by the user.

How to: Drag and Drop Parts

Parts may be dragged and dropped from one assembly to another assembly. If, for instance, you want to drag the Material 8 item from Area Takeoff Item Example 2 up to Area Takeoff Item Example 1, click on Material 8 and drag it up to just below Material 6A (see Figure 16) and release the mouse button.

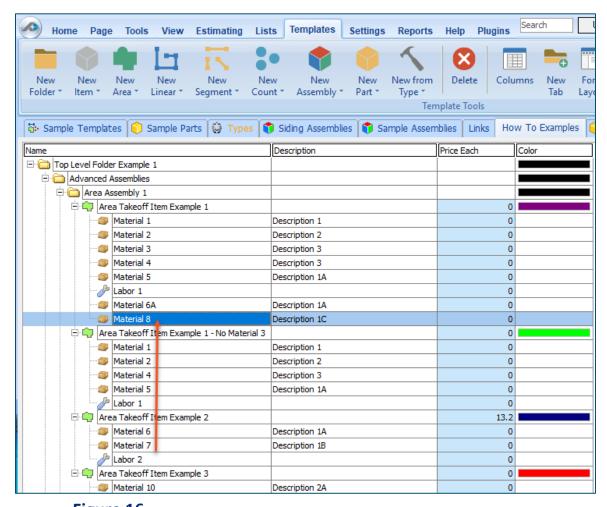


Figure 16

Notice that dragging the part this way *moves* the part from the **Example 2** assembly to the **Example 1** assembly, *not* leaving behind a copy.

The **Templates** sidebar window is a summarized view of everything in the Templates Tab. It is designed for easily dragging and dropping parts and for quickly launching takeoff templates and assemblies.

Parts may be dragged over from the **Templates** sidebar window into the **Templates Tab** window; note that dragging any part from the **Templates** sidebar window makes a copy of it. If, for instance, you want a **Material 7** item added to **Area Takeoff Item Example 1** as a subitem, simply drag the **Material 7** from the right **Templates** sidebar window over on top of **Area Takeoff Item Example 1** label and release the mouse button. (Figure 17).

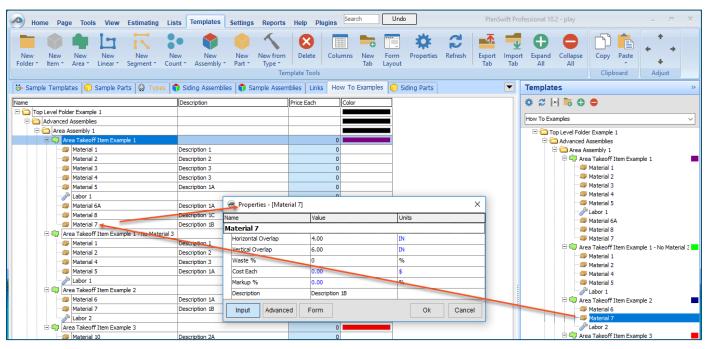


Figure 17

Figure 17 shows the **Material 7** item in place after it was dropped on top of **Area Takeoff Item Example 1.** In addition, the **Properties – [Material 7]** window automatically opens, allowing the user to change any properties for **Material 7**. Click on **Ok** to close the **Properties –**[Material 7] window.

Disclaimer

Any modifications that a user makes to a Starter Pack should always be tested and verified by that user to ensure quantities and calculations are accurate. PlanSwift cannot verify the accuracy of modifications made to templates, parts and assemblies by the user.

FAQ

Question: I've read this user guide, and I still have questions. What do I do?

Answer: PlanSwift recommends that you purchase a training package. We highly recommend new users purchase a training package, because training is customized to each user. We offer <u>one-on-one training</u> and <u>classroom training</u>. Contact <u>training@PlanSwift.com</u> or at 1-888-752-6794 Ext. 6.

Question: Does the Starter Pack include everything a contractor will need to generate an estimate?

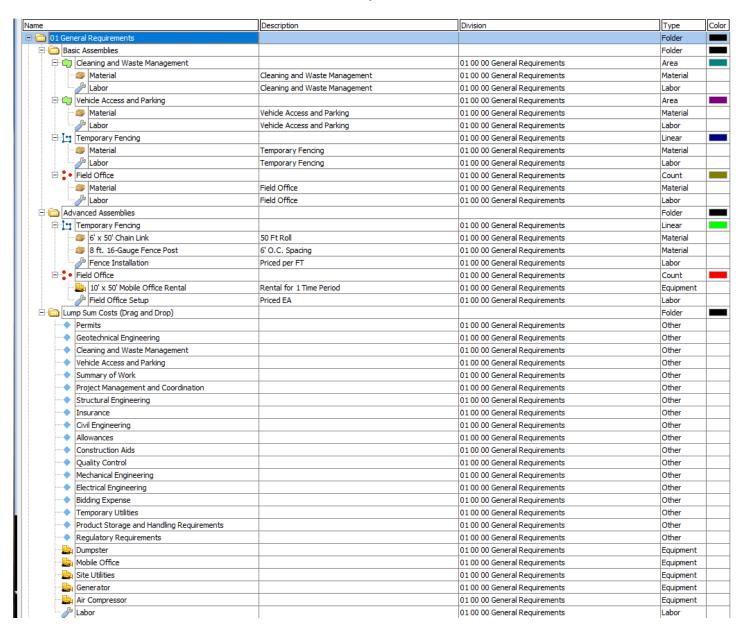
Answer: No. A Starter Pack is a tool to get you started toward creating a complete estimate. For example, the Starter Pack does not include industry pricing for materials and labor. However, you can supply prices for materials and labor on the assemblies and labor included in the Starter Pack.

Question: Do I have to input all the pricing for all my parts?

Answer: Inputting pricing is optional. You can use the Starter Pack to generate quantities that you can then send to your supplier, who can then provide you current pricing. Inputting pricing on your own is optional. If your industry's pricing is not subject to frequent changes, you may want to consider inputting your pricing in PlanSwift.

Compendium

General Contractor – 01 General Requirements



General Contractor – 02 Existing Conditions

ne	Description	Division	Туре
02 Existing Conditions			Folder
Basic Assemblies			Folder
Demolition		02 00 00 Existing Conditions	Area
Material	Demolition	02 00 00 Existing Conditions	Material
Labor	Demolition	02 00 00 Existing Conditions	Labor
Termite Treatment		02 00 00 Existing Conditions	Area
Material	Termite Treatment	02 00 00 Existing Conditions	Material
	Termite Treatment	02 00 00 Existing Conditions	Labor
Erosion Control		02 00 00 Existing Conditions	Linear
Material	Erosion Control	02 00 00 Existing Conditions	Material
	Erosion Control	02 00 00 Existing Conditions	Labor
Concrete Cutting		02 00 00 Existing Conditions	Segment
🏐 Material	Concrete Cutting	02 00 00 Existing Conditions	Material
& Labor	Concrete Cutting	02 00 00 Existing Conditions	Labor
Foundation Drains		02 00 00 Existing Conditions	Segment
Material	Foundation Drains	02 00 00 Existing Conditions	Material
	Foundation Drains	02 00 00 Existing Conditions	Labor
Advanced Assemblies			Folder
Floor and Ceiling Demolition		02 00 00 Existing Conditions	Area
Material Removal	15 LBS/SQFT	02 00 00 Existing Conditions	Material
Demolition	Priced per SQ FT	02 00 00 Existing Conditions	Labor
⊟ [■] Wall Demo		02 00 00 Existing Conditions	Linear
Material Removal	15 LBS/SQFT	02 00 00 Existing Conditions	Material
	Priced per SQ FT	02 00 00 Existing Conditions	Labor
⊟ Cump Sum Costs			Folder
Demolition		02 00 00 Existing Conditions	Subcontract
Site Prep		02 00 00 Existing Conditions	Subcontract
Soil Testing		02 00 00 Existing Conditions	Subcontract
Site Inspection		02 00 00 Existing Conditions	Subcontract
Dumpster		02 00 00 Existing Conditions	Equipment
Front End Loader		02 00 00 Existing Conditions	Equipment
Dump Truck		02 00 00 Existing Conditions	Equipment
Back Hoe		02 00 00 Existing Conditions	Equipment
Labor		02 00 00 Existing Conditions	Labor
Allowance		02 00 00 Existing Conditions	Other

General Contractor – 03 Concrete

		Description	Division	Туре
03 Co	Concrete			Folder
Ba	Basic Assemblies			Folder
	沖 Slab on Grade		03 00 00 Concrete	Area
	Material	Slab on Grade	03 00 00 Concrete	Material
	Labor	Slab on Grade	03 00 00 Concrete	Labor
	Suspended Slab		03 00 00 Concrete	Area
	Material	Suspended Slab	03 00 00 Concrete	Material
	Labor	Suspended Slab	03 00 00 Concrete	Labor
	Concrete Flatwork		03 00 00 Concrete	Area
	Material	Concrete Flatwork	03 00 00 Concrete	Material
	Labor	Concrete Flatwork	03 00 00 Concrete	Labor
	Sidewalk		03 00 00 Concrete	Linear
		Sidewalk	03 00 00 Concrete	Material
	Labor	Sidewalk	03 00 00 Concrete	Labor
	Continuous Footing		03 00 00 Concrete	Linear
		Continuous Footing	03 00 00 Concrete	Material
	Labor	Continuous Footing	03 00 00 Concrete	Labor
	Grade Beam		03 00 00 Concrete	Linear
		Grade Beam	03 00 00 Concrete	Material
	Labor	Grade Beam	03 00 00 Concrete	Labor
□ I•	Foundation Wall		03 00 00 Concrete	Linear
		Foundation Wall	03 00 00 Concrete	Material
	Labor	Foundation Wall	03 00 00 Concrete	Labor
□ :	Spot Footing		03 00 00 Concrete	Count
		Spot Footing	03 00 00 Concrete	Material
	Labor	Spot Footing	03 00 00 Concrete	Labor
<u> </u>	Concrete Column		03 00 00 Concrete	Count
	Material	Concrete Column	03 00 00 Concrete	Material
	Labor	Concrete Column	03 00 00 Concrete	Labor
Ė.	Concrete Pier		03 00 00 Concrete	Count
		Concrete Pier	03 00 00 Concrete	Material
	Labor	Concrete Pier	03 00 00 Concrete	Labor

General Contractor – 03 Concrete -- Continued

	dvanced Assemblies	Description	Division	Type Folder
-	SOG w/ Rebar		03 00 00 Concrete	Area
	Concrete	4" Thick 4000 PSI	03 00 00 Concrete	Material
	#4 Rebar			Material
		#4 Rebar, 0.668 LBS/FT	03 00 00 Concrete	
	1" Gravel	4" Thick, Weight 3800 LBS/CUYD	03 00 00 Concrete	Material
	15 mil Vapor Barrier	20' x 100' Roll	03 00 00 Concrete	Material
-	Concrete Labor	Priced per SQ FT	03 00 00 Concrete	Labor
	SOG w/ Welded Wire		03 00 00 Concrete	Area
-	Concrete	4" Thick 4000 PSI	03 00 00 Concrete	Material
-	6x6 10ga 5'x150' Welded Wire	Coverage = 750 SQ FT/EA	03 00 00 Concrete	Material
	1" Gravel	4" Thick, Weight 3800 LBS/CUYD	03 00 00 Concrete	Material
	15 mil Vapor Barrier	20' x 100' Roll	03 00 00 Concrete	Material
1.	Concrete Labor	Priced per SQ FT	03 00 00 Concrete	Labor
- i	SOG		03 00 00 Concrete	Area
1	Concrete	4" Thick 4000 PSI	03 00 00 Concrete	Material
	1" Gravel	4" Thick, Weight 3800 LBS/CUYD	03 00 00 Concrete	Material
	15 mil Vapor Barrier	20' x 100' Roll	03 00 00 Concrete	Material
	P Concrete Labor	Priced per SQ FT	03 00 00 Concrete	Labor
	Continuous Footing		03 00 00 Concrete	Linear
TH	© Concrete	4000 PSI, 36" W x 24" D	03 00 00 Concrete	Material
	#4 Rebar	Horiz. #4 Rebar, 0.668 LBS/FT	03 00 00 Concrete	Material
	#4 Rebar	Vert. #4 Rebar, 0.668 LBS/FT	03 00 00 Concrete	Material
	Concrete Labor	Priced per FT	03 00 00 Concrete	Labor
4	*	Priced per P1		
	Grade Beam	ADDO DOT ACTIVE DATED	03 00 00 Concrete	Linear
	Concrete	4000 PSI, 16" W x 24" D	03 00 00 Concrete	Material
	#4 Rebar	#4 Rebar, 0.668 LBS/FT	03 00 00 Concrete	Material
	#4 Rebar	#4 Rebar, 0.668 LBS/FT	03 00 00 Concrete	Material
	#4 - 10" x 12" Rebar Stirrup	12" O.C. Spacing, 0 per Row	03 00 00 Concrete	Material
1	Concrete Labor (priced per FT)	Priced per FT	03 00 00 Concrete	Labor
	Foundation Wall		03 00 00 Concrete	Linear
-	Concrete Concrete	4000 PSI, 8" W x 8' H	03 00 00 Concrete	Material
	#4 Rebar	Horiz.#4 Rebar, 12" O.C., 0.668 LBS/FT,	03 00 00 Concrete	Material
-	#4 Rebar	8' Vertical #4 Rebar, 12" O.C., 0.668 LBS/FT	03 00 00 Concrete	Material
1.	Concrete Labor	Priced per Sq Ft	03 00 00 Concrete	Labor
<u> </u>	Spot Footing		03 00 00 Concrete	Count
-	Concrete	4000 PSI	03 00 00 Concrete	Material
	#4 Rebar	#4 Rebar, 0.668 LBS/FT	03 00 00 Concrete	Material
1.	Concrete Labor	Priced per SQ FT	03 00 00 Concrete	Labor
- i	Square Column		03 00 00 Concrete	Count
_ •	Concrete	4000 PSI	03 00 00 Concrete	Material
	#4 Rebar	#4 Rebar, 0.668 LBS/FT	03 00 00 Concrete	Material
	#4 - 6" x 12" Rebar Stirrup	12" O.C. Spacing, 1 per Row	03 00 00 Concrete	Material
	Concrete Labor	Priced EA	03 00 00 Concrete	Labor
· 👄	<u> </u>	Priced EA	03 00 00 Condete	Folder
	ump Sum Costs		00.00.00.0	
	Concrete		03 00 00 Concrete	Subcontract
	Concrete Testing		03 00 00 Concrete	Subcontract
_	Back Hoe		03 00 00 Concrete	Equipment
			03 00 00 Concrete	Equipment
			03 00 00 Concrete	Equipment
	Pump Truck		03 00 00 Concrete	Equipment
1 (2)	Labor		03 00 00 Concrete	Labor

General Contractor – 04 Masonry

04 M==	port/	Description	Division	Type
04 Maso				Folder
	ic Assemblies			Folder
	CMU Block		04 00 00 Masonry	Area
	Material	CMU Block	04 00 00 Masonry	Material
	/ Labor	CMU Block	04 00 00 Masonry	Labor
	Brick		04 00 00 Masonry	Area
	Material	Brick	04 00 00 Masonry	Material
	Jabor Labor	Brick	04 00 00 Masonry	Labor
	Stone		04 00 00 Masonry	Area
	Material	Stone	04 00 00 Masonry	Material
i	Jabor Labor	Stone	04 00 00 Masonry	Labor
: i	Masonry Glass Block		04 00 00 Masonry	Area
	Material	Masonry Glass Block	04 00 00 Masonry	Material
	Labor	Masonry Glass Block	04 00 00 Masonry	Labor
4.1.	Brick Wall	Pidsorii y didss block	04 00 00 Masonry	Linear
	Material	Brick Wall	-	Material
	Material Labor		04 00 00 Masonry	
	V	Brick Wall	04 00 00 Masonry	Labor
	CMU Block Wall		04 00 00 Masonry	Linear
	@ Material	CMU Block Wall	04 00 00 Masonry	Material
-	/ Labor	CMU Block Wall	04 00 00 Masonry	Labor
中玉	Precast Sill		04 00 00 Masonry	Segment
	Material	Precast Sill	04 00 00 Masonry	Material
1	Jabor Labor	Precast Sill	04 00 00 Masonry	Labor
⊕ ₹[Cast Stone		04 00 00 Masonry	Segment
	Material	Cast Stone	04 00 00 Masonry	Material
i	A Labor	Cast Stone	04 00 00 Masonry	Labor
C Δdv	vanced Assemblies			Folder
	Exterior Brick		04 00 00 Masonry	Area
	2.62" x 8" Brick		· · · · · · · · · · · · · · · · · · ·	Material
		1000 Pride Tree	04 00 00 Masonry	Material
	Sand	1000 Bricks/Ton	04 00 00 Masonry	
	Mortar	140 Bricks/Bag	04 00 00 Masonry	Material
	Brick Labor	Price per SQ FT	04 00 00 Masonry	Labor
	Brick Wall		04 00 00 Masonry	Linear
	2.62" x 8" Brick		04 00 00 Masonry	Material
	Sand Sand	1000 Bricks/Ton	04 00 00 Masonry	Material
	Mortar	140 Bricks/Bag	04 00 00 Masonry	Material
	JP Brick Labor	Price per SQ FT	04 00 00 Masonry	Labor
÷.	Exterior Block		04 00 00 Masonry	Area
	8" x 16" CMU Block		04 00 00 Masonry	Material
	Sand	200 Blocks/Ton	04 00 00 Masonry	Material
	Mortar	33 Blocks/Bag	04 00 00 Masonry	Material
	#4 Rebar	28" O.C. Spacing, #4 Rebar, 0.668 LBS/FT	04 00 00 Masonry	Material
	₩ Fixebai	20 Blocks/Hour/Worker, 4 Workers	04 00 00 Masonry	Labor
4.1.	Block Wall	Es sistagi isai protici y 1 Workers	04 00 00 Masonry	Linear
	■ 8" x 16" CMU Block			
		200 Blade IT	04 00 00 Masonry	Material
	Sand	200 Blocks/Ton	04 00 00 Masonry	Material
	Mortar	33 Blocks/Bag	04 00 00 Masonry	Material
	#4 Rebar	28" O.C. Spacing, #4 Rebar, 0.668 LBS/FT	04 00 00 Masonry	Material
	Block Labor	20 Blocks/Hour/Worker, 4 Workers	04 00 00 Masonry	Labor
	p Sum Costs			Folder
····	Stone		04 00 00 Masonry	Subcontrac
	Block		04 00 00 Masonry	Subcontrac
	Brick		04 00 00 Masonry	Subcontrac
	Masonry Testing		04 00 00 Masonry	Subcontrac
: _	Scaffolding		04 00 00 Masonry	Equipment
: _ 1	Mixer		04 00 00 Masonry	Equipment
: _ 1	Forklift		04 00 00 Masonry	Equipment
: _ 1	Scissor Lift			
			04 00 00 Masonry	Equipment
	Labor	I I	04 00 00 Masonry	Labor

General Contractor – 05 Metals

		Description	Division	Type
05 Met	tals			Folder
	sic Assemblies			Folder
Ė.	Metal Decking		05 00 00 Metals	Area
	Material Material	Metal Decking	05 00 00 Metals	Material
1	- 🌽 Labor	Metal Decking	05 00 00 Metals	Labor
- i	Steel Erection		05 00 00 Metals	Area
	Material	Steel Erection	05 00 00 Metals	Material
	- Jabor	Steel Erection	05 00 00 Metals	Labor
- i	Metal Framing		05 00 00 Metals	Area
	Material Material	Metal Framing	05 00 00 Metals	Material
	- 🌽 Labor	Metal Framing	05 00 00 Metals	Labor
÷	Metal Stairs		05 00 00 Metals	Area
	Material Material	Metal Stairs	05 00 00 Metals	Material
1	- 🌽 Labor	Metal Stairs	05 00 00 Metals	Labor
÷	Metal Joists		05 00 00 Metals	Area
	Material Material	Metal Joists	05 00 00 Metals	Material
	Labor	Metal Joists	05 00 00 Metals	Labor
÷	Ornamental Metals		05 00 00 Metals	Area
	Material Material	Ornamental Metals	05 00 00 Metals	Material
1	- 🌽 Labor	Ornamental Metals	05 00 00 Metals	Labor
- <u> </u> -	Metal Framed Wall		05 00 00 Metals	Linear
	Material	Metal Framed Wall	05 00 00 Metals	Material
	Labor	Metal Framed Wall	05 00 00 Metals	Labor
₽₹	Metal Joists		05 00 00 Metals	Segment
	Material Material	Metal Joists	05 00 00 Metals	Material
	- 🌽 Labor	Metal Joists	05 00 00 Metals	Labor
- ∳-₹	Wall Furring		05 00 00 Metals	Segment
	Material Material	Wall Furring	05 00 00 Metals	Material
	- 🌽 Labor	Wall Furring	05 00 00 Metals	Labor
₽₹	Metal Beams		05 00 00 Metals	Segment
	Material Material	Metal Beams	05 00 00 Metals	Material
1	Labor	Metal Beams	05 00 00 Metals	Labor
ĠΚ	Metal Railing		05 00 00 Metals	Segment
	Material	Metal Railing	05 00 00 Metals	Material
	Labor	Metal Railing	05 00 00 Metals	Labor

General Contractor – 05 Metals -- Continued

e		Description	Division	Type
	anced Assemblies			Folder I
	Dropped Ceiling		05 00 00 Metals	Area I
	10' Furring Channel		05 00 00 Metals	Material
	3 1-1/2 10 U-Channel		05 00 00 Metals	Material
	3' Hanger Wires		05 00 00 Metals	Material
	Metal Furring Channel Clips / Tie Wire		05 00 00 Metals	Material
	P Dropped Ceiling Labor		05 00 00 Metals	Labor
N	Metal Decking		05 00 00 Metals	Area
(20 ga. Galv. 3' x 20' Deck		05 00 00 Metals	Material
1 1 1 1 1 1 1 1	Metal Decking Labor		05 00 00 Metals	Labor
<u> </u>	Metal Railing		05 00 00 Metals	Linear
	3 1-1/2" Round Top Rail		05 00 00 Metals	Material
	3 1-1/2" Round Interm. Rail		05 00 00 Metals	Material
	1-3/4" x 42" Round Post		05 00 00 Metals	Material
	3/4" x 30" Round Pickets		05 00 00 Metals	Material
-	Railing Labor		05 00 00 Metals	Labor
	Metal Stud Wall		05 00 00 Metals	Linear
	10' x 3-5/8" x 20 Ga Stud		05 00 00 Metals	Material
	3-5/8" 20 Ga Track		05 00 00 Metals	Material
l l	Framing Labor		05 00 00 Metals	Labor
i i i i i i i i i i i i i i i i i i i	Wall Furring		05 00 00 Metals	Linear
	7/8" 10' Furring Channel	16" O.C. Spacing	05 00 00 Metals	Material
L.,	Furring Labor		05 00 00 Metals	Labor
Lump	Sum Costs			Folder I
	Metal Framing		05 00 00 Metals	Subcontract
	Steel Erection		05 00 00 Metals	Subcontract
	Ornamental Metals		05 00 00 Metals	Subcontract
	Steel Testing		05 00 00 Metals	Subcontract
<u></u>	Metal Railing		05 00 00 Metals	Subcontract
<u></u>	Metal Decking		05 00 00 Metals	Subcontract
<i>(</i>	Metal Stairs		05 00 00 Metals	Subcontract
<u></u> -	Forklift		05 00 00 Metals	Equipment
<u></u>	Scissor Lift		05 00 00 Metals	Equipment
: - F	Crane		05 00 00 Metals	Equipment
	abor		05 00 00 Metals	Labor
	Allowance		05 00 00 Metals	Other

General Contractor – 06 Wood, Plastics, and Composites

me	Description	Division	Туре	Col
06 Wood, Plastics, and Composites			Folder	
Basic Assemblies			Folder	
Rough Carpentry		06 00 00 Wood, Plastics, and Composites	Area	
··· 🎒 Material	Rough Carpentry	06 00 00 Wood, Plastics, and Composites	Material	
Labor	Rough Carpentry	06 00 00 Wood, Plastics, and Composites	Labor	
Finish Carpentry		06 00 00 Wood, Plastics, and Composites	Area	
··· 🎒 Material	Finish Carpentry	06 00 00 Wood, Plastics, and Composites	Material	
Labor	Finish Carpentry	06 00 00 Wood, Plastics, and Composites	Labor	
i Millwork		06 00 00 Wood, Plastics, and Composites	Area	
🎒 Material	Millwork	06 00 00 Wood, Plastics, and Composites	Material	
Labor	Millwork	06 00 00 Wood, Plastics, and Composites	Labor	
Laminate Countertops		06 00 00 Wood, Plastics, and Composites	Area	
■ Material	Laminate Countertops	06 00 00 Wood, Plastics, and Composites	Material	
Labor	Laminate Countertops	06 00 00 Wood, Plastics, and Composites	Labor	
□ 🔄 Base		06 00 00 Wood, Plastics, and Composites	Linear	
🎒 Material	Base	06 00 00 Wood, Plastics, and Composites	Material	
Labor	Base	06 00 00 Wood, Plastics, and Composites	Labor	
Crown		06 00 00 Wood, Plastics, and Composites	Linear	
··· 🎒 Material	Crown	06 00 00 Wood, Plastics, and Composites	Material	
	Crown	06 00 00 Wood, Plastics, and Composites	Labor	
☐ Marble Window Sills		06 00 00 Wood, Plastics, and Composites	Segment	
🎒 Material	Marble Window Sills	06 00 00 Wood, Plastics, and Composites	Material	
Labor	Marble Window Sills	06 00 00 Wood, Plastics, and Composites	Labor	
□ 🔄 Base and Crown		06 00 00 Wood, Plastics, and Composites	Linear	
	Base and Crown	06 00 00 Wood, Plastics, and Composites	Material	
Labor	Base and Crown	06 00 00 Wood, Plastics, and Composites	Labor	
☐ Shelf and Rod		06 00 00 Wood, Plastics, and Composites	Segment	
	Shelf and Rod	06 00 00 Wood, Plastics, and Composites	Material	
Labor	Shelf and Rod	06 00 00 Wood, Plastics, and Composites	Labor	
🖹 🔣 Railing		06 00 00 Wood, Plastics, and Composites	Segment	
··· 📦 Material	Railing	06 00 00 Wood, Plastics, and Composites	Material	
	Railing	06 00 00 Wood, Plastics, and Composites	Labor	
□ Door Trim		06 00 00 Wood, Plastics, and Composites	Count	
···· 🏐 Material	Door Trim	06 00 00 Wood, Plastics, and Composites	Material	
Labor	Door Trim	06 00 00 Wood, Plastics, and Composites	Labor	
. □ · • Window Trim		06 00 00 Wood, Plastics, and Composites	Count	
···· 🎒 Material	Window Trim	06 00 00 Wood, Plastics, and Composites	Material	
Labor	Window Trim	06 00 00 Wood, Plastics, and Composites	Labor	
⊟• Newel Post		06 00 00 Wood, Plastics, and Composites	Count	
···· 🚳 Material	Newel Post	06 00 00 Wood, Plastics, and Composites	Material	
Labor	Newel Post	06 00 00 Wood, Plastics, and Composites	Labor	

General Contractor – 06 Wood, Plastics, and Composites -- Continued

2		Description	Division	Туре	
Adv	anced Assemblies			Folder	
₽	Rough Carpentry			Folder	
□ i	Subfloor Decking		06 00 00 Wood, Plastics, and Composites	Area	
	3/4" 4'x8' T&G OSB	Priced per Sheet	06 00 00 Wood, Plastics, and Composites	Material	Т
	Subfloor Nails/Screws	Priced per Box	06 00 00 Wood, Plastics, and Composites	Material	\exists
	Subfloor Adhesive	Priced per Tube	06 00 00 Wood, Plastics, and Composites	Material	T
	Subfloor Labor	Priced per SQ FT	06 00 00 Wood, Plastics, and Composites	Labor	П
Ð-1	Subfloor Joist and Decking		06 00 00 Wood, Plastics, and Composites	Joist Tool	П
	3/4" 4'x8' T&G OSB	Priced per Sheet	06 00 00 Wood, Plastics, and Composites	Material	П
	Subfloor Nails/Screws	Priced per Box	06 00 00 Wood, Plastics, and Composites	Material	П
	Subfloor Adhesive	Priced per Tube	06 00 00 Wood, Plastics, and Composites	Material	П
	Subfloor Labor	Priced per SQ FT	06 00 00 Wood, Plastics, and Composites	Labor	П
	11-7/8" TJI Joists	Priced per FT	06 00 00 Wood, Plastics, and Composites	Material	П
ġ.	Typ Wood Framed Wall		06 00 00 Wood, Plastics, and Composites	Linear	П
	2x6 104-5/8" Studs	16" OC Spacing	06 00 00 Wood, Plastics, and Composites	Material	П
	2x6x16' #2 Douglas Fir	2 Layers of Top Plate, 0 Rows of Shear Block	06 00 00 Wood, Plastics, and Composites	Material	_
	2x6x16' Pressure Treated	Bottom Plate	06 00 00 Wood, Plastics, and Composites	Material	Т
	1/2" 4'x8' OSB	4' x 8' Sheets	06 00 00 Wood, Plastics, and Composites	Material	_
	Framing Labor	Wall Labor Hours	06 00 00 Wood, Plastics, and Composites	Labor	_
	Doors	Used only to count doors for extra studs	06 00 00 Wood, Plastics, and Composites	Count	_
	Windows	Used only to count windows for extra studs	06 00 00 Wood, Plastics, and Composites	Count	_
<u> </u>	Multi-Ply Headers		06 00 00 Wood, Plastics, and Composites	Segment	П
	2x10x16 #2 Douglas Fir	Priced Each	06 00 00 Wood, Plastics, and Composites	Material	П
	Header Labor	Priced Each	06 00 00 Wood, Plastics, and Composites	Labor	П
Θ.	Single Ply Headers		06 00 00 Wood, Plastics, and Composites	Segment	Т
	4x10x16 #2 Douglas Fir	Priced Each	06 00 00 Wood, Plastics, and Composites	Material	Т
	Header Labor	Priced Each	06 00 00 Wood, Plastics, and Composites	Labor	_
B -1	LVL Beam		06 00 00 Wood, Plastics, and Composites	Beam Tool	Т
	■ LVL Beam		06 00 00 Wood, Plastics, and Composites	Material	_
			06 00 00 Wood, Plastics, and Composites	Labor	
B -1	LSL Beam		06 00 00 Wood, Plastics, and Composites	Beam Tool	Т
	SLSL Beam		06 00 00 Wood, Plastics, and Composites	Material	Т
			06 00 00 Wood, Plastics, and Composites	Labor	Т
<u> </u>	PSL Beam		06 00 00 Wood, Plastics, and Composites	Beam Tool	Т
	PSL Beam		06 00 00 Wood, Plastics, and Composites	Material	П
	Beam Labor		06 00 00 Wood, Plastics, and Composites	Labor	_
6-1	x Glulam		06 00 00 Wood, Plastics, and Composites	Beam Tool	_
	x Glulam		06 00 00 Wood, Plastics, and Composites	Material	\forall
	→ Beam Labor		06 00 00 Wood, Plastics, and Composites	Labor	\exists

General Contractor – 06 Wood, Plastics, and Composites -- Continued

me		Description	Division	Туре
Ė⊕F	inish Carpentry			Folder
Ė.	Base		06 00 00 Wood, Plastics, and Composites	Linear
	■ 4" MDF 10' Base		06 00 00 Wood, Plastics, and Composites	Material
	Base Board Labor		06 00 00 Wood, Plastics, and Composites	Labor
□-I	Crown		06 00 00 Wood, Plastics, and Composites	Linear
	4" MDF 12' Crown		06 00 00 Wood, Plastics, and Composites	Material
	Crown Molding Labor		06 00 00 Wood, Plastics, and Composites	Labor
□-I	Base and Crown		06 00 00 Wood, Plastics, and Composites	Linear
	4" MDF 10' Base		06 00 00 Wood, Plastics, and Composites	Material
	4" MDF 12' Crown		06 00 00 Wood, Plastics, and Composites	Material
			06 00 00 Wood, Plastics, and Composites	Labor
	Crown Labor		06 00 00 Wood, Plastics, and Composites	Labor
Ė	Tandrail Handrail		06 00 00 Wood, Plastics, and Composites	Segment
	2.25 IN x 16 FT Handrail	Unfinished Red Oak Plowed	06 00 00 Wood, Plastics, and Composites	Material
	44-IN Wrought Iron Twist Balusters	4.5" Spacing	06 00 00 Wood, Plastics, and Composites	Material
			06 00 00 Wood, Plastics, and Composites	Labor
🖃 🧀 Lump	Sum Costs			Folder
<i>O</i>	lough Carpentry		06 00 00 Wood, Plastics, and Composites	Subcontract
<i>D</i>	inish Carpentry		06 00 00 Wood, Plastics, and Composites	Subcontract
<i></i>	Cabinets		06 00 00 Wood, Plastics, and Composites	Subcontract
🟐 N	tillwork Package		06 00 00 Wood, Plastics, and Composites	Material
··· 🏐 T	russes Package		06 00 00 Wood, Plastics, and Composites	Material
	umber Package		06 00 00 Wood, Plastics, and Composites	Material
···· 🚳 D	oors Package		06 00 00 Wood, Plastics, and Composites	Material
📦 V	Vindows Package		06 00 00 Wood, Plastics, and Composites	Material
<u> </u>	orklift		06 00 00 Wood, Plastics, and Composites	Equipment
-	cissor Lift		06 00 00 Wood, Plastics, and Composites	Equipment
<u> </u>	Crane Crane		06 00 00 Wood, Plastics, and Composites	Equipment
	abor		06 00 00 Wood, Plastics, and Composites	Labor
	llowance		06 00 00 Wood, Plastics, and Composites	Other

General Contractor – 07 Thermal and Moisture Protection

07 Thermal and Mo	isture Protection	Description	Division	Type Folder
Basic Assembli				Folder
⊕			07 00 00 Thermal and Moisture Protection	Area
Materi		Waterproofing	07 00 00 Thermal and Moisture Protection	Material
A Labor	ai .	Waterproofing	07 00 00 Thermal and Moisture Protection	Labor
		waterproofing	07 00 00 Thermal and Moisture Protection	Area
EIFS	-1	FIEC		
Materi	31	EIFS	07 00 00 Thermal and Moisture Protection	Material
Labor		EIFS	07 00 00 Thermal and Moisture Protection	Labor
Uinyl Siding			07 00 00 Thermal and Moisture Protection	Area
	al	Vinyl Siding	07 00 00 Thermal and Moisture Protection	Material
Labor		Vinyl Siding	07 00 00 Thermal and Moisture Protection	Labor
Ceiling Bat			07 00 00 Thermal and Moisture Protection	Area
Materi	al	Ceiling Batt Insulation	07 00 00 Thermal and Moisture Protection	Material
Jabor		Ceiling Batt Insulation	07 00 00 Thermal and Moisture Protection	Labor
Ceiling Blo	wn Insulation		07 00 00 Thermal and Moisture Protection	Area
··· 🕮 Materi	al	Ceiling Blown Insulation	07 00 00 Thermal and Moisture Protection	Material
Labor		Ceiling Blown Insulation	07 00 00 Thermal and Moisture Protection	Labor
🖹 🕔 Tile Roof (Plan View)		07 00 00 Thermal and Moisture Protection	Roof Area
🕮 Materi	al	Tile Roof (Plan View)	07 00 00 Thermal and Moisture Protection	Material
& Labor		Tile Roof (Plan View)	07 00 00 Thermal and Moisture Protection	Labor
☐ 🥡 Metal Roo	(Plan View)		07 00 00 Thermal and Moisture Protection	Roof Area
🕮 Materi	al	Metal Roof (Plan View)	07 00 00 Thermal and Moisture Protection	Material
& Labor		Metal Roof (Plan View)	07 00 00 Thermal and Moisture Protection	Labor
Ashpault S	hingles Roof (Plan View)		07 00 00 Thermal and Moisture Protection	Roof Area
- S Materi	al	Ashpault Shingles Roof (Plan View)	07 00 00 Thermal and Moisture Protection	Material
		Ashpault Shingles Roof (Plan View)	07 00 00 Thermal and Moisture Protection	Labor
Tile Roof (Elev. View)		07 00 00 Thermal and Moisture Protection	Roof Area
- Materi		Tile Roof (Elev. View)	07 00 00 Thermal and Moisture Protection	Material
🌽 Labor		Tile Roof (Elev. View)	07 00 00 Thermal and Moisture Protection	Labor
□ ③ Metal Roo	(Flev. View)	THE TOO LEET THE TY	07 00 00 Thermal and Moisture Protection	Roof Area
- Materi	· · · · · · · · · · · · · · · · · · ·	Metal Roof (Elev. View)	07 00 00 Thermal and Moisture Protection	Material
Labor	-	Metal Roof (Elev. View)	07 00 00 Thermal and Moisture Protection	Labor
	hingles Roof (Elev. View)	incluincon (Elev. view)	07 00 00 Thermal and Moisture Protection	Roof Area
Materi		Ashpault Shingles Roof (Elev. View)	07 00 00 Thermal and Moisture Protection	Material
Labor	31	Ashpault Shingles Roof (Elev. View)		Labor
_		Ashpault Shingles Roof (Elev. View)	07 00 00 Thermal and Moisture Protection	
□ I Wall Batt I			07 00 00 Thermal and Moisture Protection	Linear
	31	Wall Batt Insulation	07 00 00 Thermal and Moisture Protection	Material
Labor	- •	Wall Batt Insulation	07 00 00 Thermal and Moisture Protection	Labor
Wall Blown			07 00 00 Thermal and Moisture Protection	Linear
- Materi	al	Wall Blown Insulation	07 00 00 Thermal and Moisture Protection	Material
Labor		Wall Blown Insulation	07 00 00 Thermal and Moisture Protection	Labor
Gutters an	<u> </u>		07 00 00 Thermal and Moisture Protection	Linear
- Materi	al	Gutters and Downspouts	07 00 00 Thermal and Moisture Protection	Material
Labor		Gutters and Downspouts	07 00 00 Thermal and Moisture Protection	Labor
Flashing a	nd Trim		07 00 00 Thermal and Moisture Protection	Linear
··· 🕮 Materi	al	Flashing and Trim	07 00 00 Thermal and Moisture Protection	Material
& Labor		Flashing and Trim	07 00 00 Thermal and Moisture Protection	Labor
Aluminum :	Soffit		07 00 00 Thermal and Moisture Protection	Linear
··· 🕮 Materi	al	Aluminum Soffit	07 00 00 Thermal and Moisture Protection	Material
		Aluminum Soffit	07 00 00 Thermal and Moisture Protection	Labor
Skylights			07 00 00 Thermal and Moisture Protection	Count
- Materi	al	Skylights	07 00 00 Thermal and Moisture Protection	Material
🎤 Labor		Skylights	07 00 00 Thermal and Moisture Protection	Labor
□ Roof Vent	1	1.5	07 00 00 Thermal and Moisture Protection	Count
- Materi		Roof Vents	07 00 00 Thermal and Moisture Protection	Material
Labor		Roof Vents	07 00 00 Thermal and Moisture Protection	Labor

General Contractor - 07 Thermal and Moisture Protection -- Continued



General Contractor – 07 Thermal and Moisture Protection -- Continued

			Description	Division	Туре
		Multi Ply Roofing			Folder
Ė-	· 👘 TP	O Roof System		07 00 00 Thermal and Moisture Protection	Area
	Ė 🏐	TPO 45 Mil Mil Mem.	10' x 100' Roll	07 00 00 Thermal and Moisture Protection	Material
		·· 🎒 6 * Seam Tape	100' Roll	07 00 00 Thermal and Moisture Protection	Material
		4" Fasteners	#3 Phillips Head, Case-Hardened Steel, 14 ga, 1000/Box	07 00 00 Thermal and Moisture Protection	Material
		· 🥔 2" Plates	Galvalume-Coated Steel, 12" O.C. Spacing, 1000 per Box	07 00 00 Thermal and Moisture Protection	Material
	Ė 🟐	Cover Board	4' x 8' Sheets	07 00 00 Thermal and Moisture Protection	Material
	-	4" Fasteners	#3 Phillips Head, Case-Hardened Steel, 14 ga, 1000/Box	07 00 00 Thermal and Moisture Protection	Material
		· 🥥 2" Plates	Galvalume-Coated Steel, 1000/Box	07 00 00 Thermal and Moisture Protection	Material
	÷ 💣	Insulation	4' x 8' Sheets	07 00 00 Thermal and Moisture Protection	Material
	-	4" Fasteners	#3 Phillips Head, Case-Hardened Steel, 14 ga, 1000/Box	07 00 00 Thermal and Moisture Protection	Material
	1	·· 🎒 2" Plates	Galvalume-Coated Steel, 1000/Box	07 00 00 Thermal and Moisture Protection	Material
		Roofing Labor	Priced per SQ FT	07 00 00 Thermal and Moisture Protection	Labor
<u>.</u>		O Wall Flashing		07 00 00 Thermal and Moisture Protection	Linear
		TPO 45 Mil	10' x 100' Roll	07 00 00 Thermal and Moisture Protection	Material
		TPO/EPDM LVOC Adhesive	LVOC, 5 Gal, Container	07 00 00 Thermal and Moisture Protection	Material
		Sloped Metal Coping	10' Lengths	07 00 00 Thermal and Moisture Protection	Material
		Labor	Priced per SQ FT	07 00 00 Thermal and Moisture Protection	Labor
Ė	_	IR Roof System		07 00 00 Thermal and Moisture Protection	Area
		Cap Sheet	Coverage: 100 SQ FT per Roll	07 00 00 Thermal and Moisture Protection	Material
		Ply Sheet	Coverage: 300 SQ FT per Roll	07 00 00 Thermal and Moisture Protection	Material
	- 69	•	Coverage: 300 SQ FT per Roll	07 00 00 Thermal and Moisture Protection	Material
		Type IIII Asphalt	Coverage: 25 lbs/100 Sq Ft, 100 lb Cartons	57 55 55 THE HIGH GITG THORECOUT	Material
		Cover Board MF	4' x 8' Sheet(s)	07 00 00 Thermal and Moisture Protection	Material
	11	4" Fasteners	#3 Phillips Head, Case-Hardened Steel, 14 ga, 1000/Pail	07 00 00 Thermal and Moisture Protection	Material
		2" Plates	Galvalume-Coated Steel, 1000/Pail	07 00 00 Thermal and Moisture Protection	Material
		Insulation	4' x 8' Sheet(s)	07 00 00 Thermal and Moisture Protection	Material
	17	4" Fasteners	#3 Phillips Head, Case-Hardened Steel, 14 ga, 1000/Pail	07 00 00 Thermal and Moisture Protection	Material
		2" Plates	Galvalume-Coated Steel, 1000/Pail	07 00 00 Thermal and Moisture Protection	Material
	ß.	Roofing Labor	Priced per SQ FT	07 00 00 Thermal and Moisture Protection	Labor
ė.	Tax DI	IR Flat Edge Flashing	Friceu per SQ F1	07 00 00 Thermal and Moisture Protection	Linear
Ξ			24" x 50' Roll	07 00 00 Thermal and Moisture Protection	Material
		Cap Flashing			
			24" x 50' Roll	07 00 00 Thermal and Moisture Protection	Material
			8' Lengths	07 00 00 Thermal and Moisture Protection	Material
	- 3		8' O.C. Spacing	07 00 00 Thermal and Moisture Protection	Material
	- (G)		12" O.C. Spacing, 1 Row(s), 5000 per Box	07 00 00 Thermal and Moisture Protection	Material
. ~ [Roofing Labor	Priced per FT	07 00 00 Thermal and Moisture Protection	Labor
Lun	-				Folder
		proofing		07 00 00 Thermal and Moisture Protection	Subcontrac
	Firepro	oofing		07 00 00 Thermal and Moisture Protection	Subcontrac
	EIFS			07 00 00 Thermal and Moisture Protection	Subcontrac
···· 🔑	Stucco)		07 00 00 Thermal and Moisture Protection	Subcontrac
	Siding			07 00 00 Thermal and Moisture Protection	Subcontrac
····	Roofin	•		07 00 00 Thermal and Moisture Protection	Subcontrac
	Rain G	utters		07 00 00 Thermal and Moisture Protection	Subcontrac
	Fascia	and Soffit		07 00 00 Thermal and Moisture Protection	Subcontrac
	Scaffo			07 00 00 Thermal and Moisture Protection	Equipment
	Forklift	t		07 00 00 Thermal and Moisture Protection	Equipment
	Scissor	Lift		07 00 00 Thermal and Moisture Protection	Equipment
	Mixer			07 00 00 Thermal and Moisture Protection	Equipment
	Crane			07 00 00 Thermal and Moisture Protection	Equipment
<i>}</i>	Labor			07 00 00 Thermal and Moisture Protection	Labor
	Allowa			07 00 00 Thermal and Moisture Protection	Other

General Contractor – 08 Openings

ame		Description	Division	Type	C
(D8 O)penings			Folder	Ī
	Basic Assemblies			Folder	Ī
.	Curtain Wall Systems		08 00 00 Openings	Area	T
	■ Material	Curtain Wall Systems	08 00 00 Openings	Material	T
	Labor	Curtain Wall Systems	08 00 00 Openings	Labor	Ť
<u>.</u>	Steel Door Frames		08 00 00 Openings	Count	t
·	Material	Steel Door Frames	08 00 00 Openings	Material	Ť
	Labor	Steel Door Frames	08 00 00 Openings	Labor	+
4	Glass and Glazing	Steer Book Frances	08 00 00 Openings	Area	+
177	Material	Glass and Glazing	08 00 00 Openings	Material	+
	Labor	Glass and Glazing	08 00 00 Openings	Labor	+
<u>.</u> .	Window Bucks	Glass and Glazing	08 00 00 Openings	Count	+
-	Material	Window Bucks	08 00 00 Openings	Material	+
	Labor	Window Bucks		Labor	+
		WINDOW BUCKS	08 00 00 Openings		+,
-	Storefront		08 00 00 Openings	Count	4
	Material Material	Storefront	08 00 00 Openings	Material	+
	Labor	Storefront	08 00 00 Openings	Labor	4.
P.	Windows		08 00 00 Openings	Count	4
	Material Material	Windows	08 00 00 Openings	Material	4
	Labor	Windows	08 00 00 Openings	Labor	1
Ė.	• Doors		08 00 00 Openings	Count	
	Material	Doors	08 00 00 Openings	Material	
	Labor	Doors	08 00 00 Openings	Labor	
Ė	• Vents		08 00 00 Openings	Count	Ţ
	Material	Vents	08 00 00 Openings	Material	Τ
	Labor	Vents	08 00 00 Openings	Labor	T
	Advanced Assemblies			Folder	T
ė.	• Doors		08 00 00 Openings	Count	T
	2-8 x 6-8, Right Swing, 6-Panel Interior Door		08 00 00 Openings	Material	†
	Door Install Labor		08 00 00 Openings	Labor	†
<u> </u>	Windows		08 00 00 Openings	Count	ti
- •	4-0 5-0 Sliding Window		08 00 00 Openings	Material	ť
	Window Install Labor		08 00 00 Openings	Labor	+
	Lump Sum Costs		oc oo opermigs	Folder	+
	Metal Doors		08 00 00 Openings	Subcontract	+
	Curtain Wall System		08 00 00 Openings	Subcontract	-
	Glass and Glazing		08 00 00 Openings	Subcontract	+
	Wood and Plastic Doors			Material	+
	Windows Windows		08 00 00 Openings	Material	+
			08 00 00 Openings		+
	Metal Doors		08 00 00 Openings	Material	+
			08 00 00 Openings	Equipment	+
-	Scissor Lift		08 00 00 Openings	Equipment	4
	Forklift Forklift		08 00 00 Openings	Equipment	1
	Scaffolding		08 00 00 Openings	Equipment	1
	Labor		08 00 00 Openings	Labor	
L	♦ Allowance		08 00 00 Openings	Other	

General Contractor – 09 Finishes

	Description	Division	Type
09 Finishes	Description	Division	Folder
Basic Assemblies			Folder
Drywall Ceiling		09 00 00 Finishes	Area
Material	Drywall Ceiling	09 00 00 Finishes	Material
Labor			Labor
	Drywall Ceiling	09 00 00 Finishes	
Painted Ceiling		09 00 00 Finishes	Area
Material Material	Painted Ceiling	09 00 00 Finishes	Material
Labor	Painted Ceiling	09 00 00 Finishes	Labor
Acoustic Ceiling		09 00 00 Finishes	Area
Material	Acoustic Ceiling	09 00 00 Finishes	Material
Labor	Acoustic Ceiling	09 00 00 Finishes	Labor
Flooring - Carpet		09 00 00 Finishes	Area
	Flooring - Carpet	09 00 00 Finishes	Material
Labor	Flooring - Carpet	09 00 00 Finishes	Labor
Flooring - Wood		09 00 00 Finishes	Area
···· 📦 Material	Flooring - Wood	09 00 00 Finishes	Material
J Labor	Flooring - Wood	09 00 00 Finishes	Labor
Flooring - Stone		09 00 00 Finishes	Area
··· 📦 Material	Flooring - Stone	09 00 00 Finishes	Material
	Flooring - Stone	09 00 00 Finishes	Labor
Flooring - Vinyl		09 00 00 Finishes	Area
🎒 Material	Flooring - Vinyl	09 00 00 Finishes	Material
	Flooring - Vinyl	09 00 00 Finishes	Labor
Flooring - Tile		09 00 00 Finishes	Area
■ Material	Flooring - Tile	09 00 00 Finishes	Material
Labor	Flooring - Tile	09 00 00 Finishes	Labor
Drywall		09 00 00 Finishes	Linear
Material	Drywall	09 00 00 Finishes	Material
Labor	Drywall	09 00 00 Finishes	Labor
Paint		09 00 00 Finishes	Linear
- Material	Paint	09 00 00 Finishes	Material
Labor	Paint	09 00 00 Finishes	Labor
□ Uall Covering		09 00 00 Finishes	Linear
■ Material	Wall Covering	09 00 00 Finishes	Material
Labor	Wall Covering	09 00 00 Finishes	Labor
⊕ 🚉 Wall Tile	Truit do terring	09 00 00 Finishes	Linear
Material	Wall Tile	09 00 00 Finishes	Material
Labor	Wall Tile	09 00 00 Finishes	Labor
Rubber Base	year inc	09 00 00 Finishes	Linear
Material	Rubber Base	09 00 00 Finishes	Material
Labor	Rubber Base	09 00 00 Finishes	Labor
Door Paint	Rubber base		Count
	Dona Baint	09 00 00 Finishes	
Material	Door Paint	09 00 00 Finishes	Material
🌽 Labor	Door Paint	09 00 00 Finishes	Labor

General Contractor – 09 Finishes -- Continued

<u>-1.</u>		Description	Division	Туре	Co
	d Assemblies			Folder	
🖹 🧀 🗛 Acou	ıstic Ceiling Tile			Folder	
<u></u>	2x4 Accoustical Ceiling Tile		09 00 00 Finishes	Area	
	2' W x 4' L x 1" Tiles	2' x 4' Tiles	09 00 00 Finishes	Material	
	10' Wall Angle	Area Perimeter: 0.00 FT	09 00 00 Finishes	Material	
	12' Main	Spaced 4' on center	09 00 00 Finishes	Material	
	 9 4' Tee	Spaced 2' on center	09 00 00 Finishes	Material	
	3' 12 ga. Hanger Wire	Spaced 4' on center	09 00 00 Finishes	Material	
	ACT Labor	Installation Labor priced per SQ FT	09 00 00 Finishes	Labor	
	2x2 Accoustical Ceiling Tile		09 00 00 Finishes	Area	
	■ 2' W x 2' L x 1" Tile	2' x 2' Tiles	09 00 00 Finishes	Material	
	10' Wall Angle	Area Perimeter: 0.00 FT	09 00 00 Finishes	Material	
	12' Main	Spaced 4' on center	09 00 00 Finishes	Material	
	4' Tee	Spaced 2' on center	09 00 00 Finishes	Material	\top
	2' Tee	Spaced 4' on center	09 00 00 Finishes	Material	\top
	3' 12 ga. Hanger Wire	Spaced 4' on center	09 00 00 Finishes	Material	_
	ACT Labor	Installation Labor priced per SQ FT	09 00 00 Finishes	Labor	_
Dryw				Folder	
	Drywall Ceiling		09 00 00 Finishes	Area	
	1/2" Mold and Moisture Resistant	4' x 12' Sheets	09 00 00 Finishes	Material	
	Joint Tape	250' Roll	09 00 00 Finishes	Material	+
	Joint Compound	4.5 Gal Joint Compound	09 00 00 Finishes	Material	+
	Drywall Screws	#8 2" Screws; Box Size: 5000 Qty	09 00 00 Finishes	Material	+
	Hanging Labor	no E ducino, pox oner occo qui	09 00 00 Finishes	Labor	+
	Finish Labor		09 00 00 Finishes	Labor	_
	Drywall Wall Assembly		09 00 00 Finishes	Linear	
	1/2" Mold and Moisture Resistant	4.5' x 12' Sheets	09 00 00 Finishes	Material	+-
	Joint Tape	250' Roll	09 00 00 Finishes	Material	+
	Joint Compound	4.5 Gal Joint Compound	09 00 00 Finishes	Material	+
	Drywall Screws	#8 2" Screws; Box Size: 5000 Oty	09 00 00 Finishes	Material	+
	Hanging Labor	#6 2 3d ews, box 3ize. 3000 Qty	09 00 00 Finishes	Labor	+
	Finish Labor		09 00 00 Finishes	Labor	+
	Corner Bead		09 00 00 Finishes	Count	
	9 9' Outside 90 Deg Corner Bead		09 00 00 Finishes	Material	-
	Corner Bead Labor		09 00 00 Finishes	Labor	+
Floor	<u> </u>		09 00 00 Finishes	Folder	-
	ang Hardwood Flooring		00 00 00 Einiches	Area	
	Hardwood Flooring Hardwood Flooring		09 00 00 Finishes 09 00 00 Finishes	Area Material	+-
			09 00 00 Finishes	Labor	+
				Labor	_
	/inyl Flooring		09 00 00 Finishes		-
	Vinyl Flooring		09 00 00 Finishes	Material	+
	Vinyl Flooring Labor		09 00 00 Finishes	Labor	_
			09 00 00 Finishes	Area	_
	Carpet		09 00 00 Finishes	Material	_
	Carpet Pad		09 00 00 Finishes	Material	\perp
1	Carpet Labor		09 00 00 Finishes	Labor	

General Contractor – 09 Finishes -- Continued

e		Description	Division	Туре
🖹 🧀 Paint				Folder
⊟ · 👘 Pa	ainted Area		09 00 00 Finishes	Area
	Finish Paint	2 Coat(s), 280 SQ FT/Gallon	09 00 00 Finishes	Material
		1 Coat(s), SQ FT/Gallon	09 00 00 Finishes	Material
	Paint Labor		09 00 00 Finishes	Labor
⊟ ∐•g Pa	ainted Wall		09 00 00 Finishes	Linear
	Finish Paint	1 Side(s) of Wall, 2 Coat(s), 280 SQ FT/Gallon	09 00 00 Finishes	Material
·····	Primer	1 Side(s) of Wall, 1 Coat(s), 300 SQ FT/Gallon	09 00 00 Finishes	Material
	Paint Labor		09 00 00 Finishes	Labor
⊟∵¦• Pa	ainted Door		09 00 00 Finishes	Count
	Finish Paint	2 Coat(s), 280 SQ FT/Gallon	09 00 00 Finishes	Material
	Primer	1 Coat(s), 300 SQ FT/Gallon	09 00 00 Finishes	Material
J	Paint Labor		09 00 00 Finishes	Labor
🖹 🧀 Tile				Folder
. in Fl	oor Tile		09 00 00 Finishes	Area
	12" x 12" Ceramic Tile		09 00 00 Finishes	Material
	25 lb Gray Tile Grout		09 00 00 Finishes	Material
	Thin-Set Mortar		09 00 00 Finishes	Material
J	Tile Labor		09 00 00 Finishes	Labor
⊟ I-ı w	/all Tile		09 00 00 Finishes	Linear
	12" x 12" Porcelain Tile		09 00 00 Finishes	Material
	25 lb Gray Tile Grout		09 00 00 Finishes	Material
	Thin-Set Mortar		09 00 00 Finishes	Material
	Tile Labor		09 00 00 Finishes	Labor
⊟ <u>I-r</u> Ba	acksplash		09 00 00 Finishes	Linear
	4" x 4" Porcelain Tile		09 00 00 Finishes	Material
	25 lb Gray Tile Grout		09 00 00 Finishes	Material
	Thin-Set Mortar		09 00 00 Finishes	Material
	Tile Labor		09 00 00 Finishes	Labor
Lump Sum				Folder
Drywa			09 00 00 Finishes	Subcontract
	stic Ceiling		09 00 00 Finishes	Subcontract
- D Tile			09 00 00 Finishes	Subcontract
···· D Carpe	•†		09 00 00 Finishes	Subcontract
	l Flooring		09 00 00 Finishes	Subcontract
	Flooring		09 00 00 Finishes	Subcontract
	Coverings		09 00 00 Finishes	Subcontract
Scisso			09 00 00 Finishes	Equipment
Scaffo			09 00 00 Finishes	Equipment
Labor			09 00 00 Finishes	Labor
Allowa			09 00 00 Finishes	Other

General Contractor – 10 Specialties

ne		Description	Division	Type
10 Specialties				Folder
Basic Assemblies				Folder
Fireplaces			10 00 00 Specialties	Count
🚳 Material		Fireplaces	10 00 00 Specialties	Material
Labor		Fireplaces	10 00 00 Specialties	Labor
□ • Lockers			10 00 00 Specialties	Count
🚳 Material		Lockers	10 00 00 Specialties	Material
& Labor		Lockers	10 00 00 Specialties	Labor
□ • Canopy			10 00 00 Specialties	Count
- Material		Canopy	10 00 00 Specialties	Material
& Labor		Canopy	10 00 00 Specialties	Labor
Partitions			10 00 00 Specialties	Count
- Material		Partitions	10 00 00 Specialties	Material
& Labor		Partitions	10 00 00 Specialties	Labor
Awning			10 00 00 Specialties	Count
- Material		Awning	10 00 00 Specialties	Material
& Labor		Awning	10 00 00 Specialties	Labor
∃ • Stoves			10 00 00 Specialties	Count
- Material		Stoves	10 00 00 Specialties	Material
& Labor		Stoves	10 00 00 Specialties	Labor
Exterior Signs			10 00 00 Specialties	Count
Material		Exterior Signs	10 00 00 Specialties	Material
		Exterior Signs	10 00 00 Specialties	Labor
☐ : • Interior Signs			10 00 00 Specialties	Count
		Interior Signs	10 00 00 Specialties	Material
🌽 Labor		Interior Signs	10 00 00 Specialties	Labor
🖃 🐌 Toilet and Bat	n Accessories		10 00 00 Specialties	Count
		Toilet and Bath Accessories	10 00 00 Specialties	Material
🌽 Labor		Toilet and Bath Accessories	10 00 00 Specialties	Labor
Lump Sum Costs				Folder
			10 00 00 Specialties	Subcontract
Awning			10 00 00 Specialties	Subcontract
Canopy			10 00 00 Specialties	Subcontract
D Lockers			10 00 00 Specialties	Subcontract
			10 00 00 Specialties	Subcontract
			10 00 00 Specialties	Labor
Allowance			10 00 00 Specialties	Other

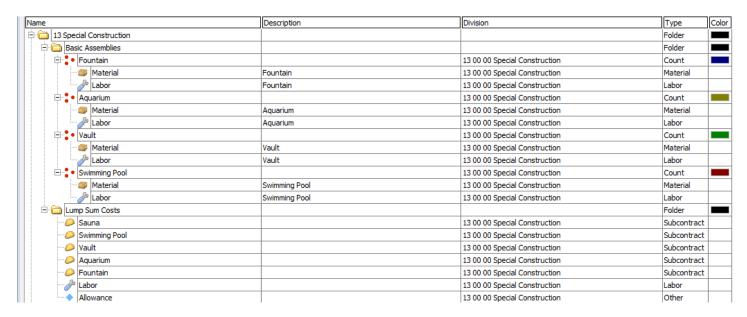
General Contractor – 11 Equipment

me	Description	Division	Type
11 Equipment			Folder
Basic Assemblies			Folder
🖹 🕛 Teller Equipment		11 00 00 Equipment	Count
··· 🎒 Material	Teller Equipment	11 00 00 Equipment	Material
Labor	Teller Equipment	11 00 00 Equipment	Labor
Projection Screens		11 00 00 Equipment	Count
🎒 Material	Projection Screens	11 00 00 Equipment	Material
Labor	Projection Screens	11 00 00 Equipment	Labor
Food Service Equipment		11 00 00 Equipment	Count
🥮 Material	Food Service Equipment	11 00 00 Equipment	Material
Labor	Food Service Equipment	11 00 00 Equipment	Labor
Hospitality Equipment		11 00 00 Equipment	Count
🥮 Material	Hospitality Equipment	11 00 00 Equipment	Material
Labor	Hospitality Equipment	11 00 00 Equipment	Labor
Athletic Equipment		11 00 00 Equipment	Count
··· 🥔 Material	Athletic Equipment	11 00 00 Equipment	Material
Labor	Athletic Equipment	11 00 00 Equipment	Labor
Office Equipment		11 00 00 Equipment	Count
··· 🥮 Material	Office Equipment	11 00 00 Equipment	Material
Labor	Office Equipment	11 00 00 Equipment	Labor
Lump Sum Costs			Folder
		11 00 00 Equipment	Subcontract
Projection Equipment		11 00 00 Equipment	Subcontract
		11 00 00 Equipment	Subcontract
Food Service Equipment		11 00 00 Equipment	Subcontract
		11 00 00 Equipment	Subcontract
Medical Equipment		11 00 00 Equipment	Subcontract
Labor		11 00 00 Equipment	Labor
Allowance		11 00 00 Equipment	Other

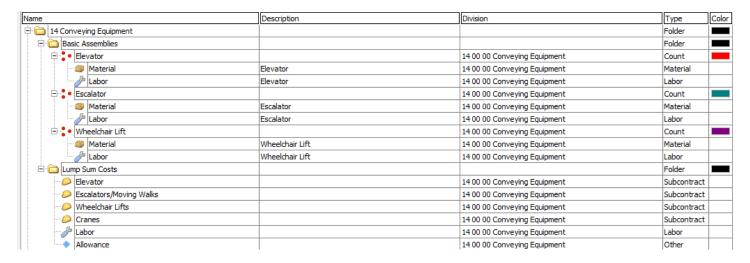
General Contractor – 12 Furnishings

me	Description	Division	Туре
12 Furnishings			Folder
2 Furnishings			
Countertops		12 00 00 Furnishings	Area
··· 🎒 Material	Countertops	12 00 00 Furnishings	Material
& Labor	Countertops	12 00 00 Furnishings	Labor
12 Furnishings 12 Furnishings 12 00 00	12 00 00 Furnishings	Area	
	Cubicals	12 00 00 Furnishings	Material
Labor	Cubicals	12 00 00 Furnishings	Labor
□ • Wall Decorations		12 00 00 Furnishings	Count
··· 🎒 Material	Wall Decorations	12 00 00 Furnishings	Material
Labor	Wall Decorations	12 00 00 Furnishings	Labor
⊟ • Blinds		12 00 00 Furnishings	Count
🎒 Material	Blinds	12 00 00 Furnishings	Material
Labor	Blinds	12 00 00 Furnishings	Labor
Furniture		12 00 00 Furnishings	Count
···· 📦 Material	Furniture	12 00 00 Furnishings	Material
	Furniture	12 00 00 Furnishings	Labor
⊟ Casework		12 00 00 Furnishings	Count
···· 🎒 Material	Casework	12 00 00 Furnishings	Material
	Casework	12 00 00 Furnishings	Labor
Lump Sum Costs			Folder I
Blinds		12 00 00 Furnishings	Subcontract
Decorations		12 00 00 Furnishings	Subcontract
···· O Curtains		12 00 00 Furnishings	Subcontract
···· O Cubicals		12 00 00 Furnishings	Subcontract
		12 00 00 Furnishings	Subcontract
		12 00 00 Furnishings	Subcontract
Labor		12 00 00 Furnishings	Labor
Allowance		12 00 00 Furnishings	Other

General Contractor – 13 Special Construction



General Contractor – 14 Conveying Equipment



General Contractor – 21 Fire Suppression

Name	Description	Division	Type
😑 🧰 21 Fire Suppression			Folder
□ 🛅 Basic Assemblies			Folder
Fire-Suppression Storage Tanks		21 00 00 Fire Suppression	Count
■ Material	Fire-Suppression Storage Tanks	21 00 00 Fire Suppression	Material
	Fire-Suppression Storage Tanks	21 00 00 Fire Suppression	Labor
Fire-Suppression Sprinkler System		21 00 00 Fire Suppression	Area
Material	Fire-Suppression Sprinkler System	21 00 00 Fire Suppression	Material
	Fire-Suppression Sprinkler System	21 00 00 Fire Suppression	Labor
⊟ • Fire Pump		21 00 00 Fire Suppression	Count
··· 🎒 Material	Fire Pump	21 00 00 Fire Suppression	Material
🎤 Labor	Fire Pump	21 00 00 Fire Suppression	Labor
⊟ i Lump Sum Costs			Folder
Fire-Suppression System		21 00 00 Fire Suppression	Subcontract
Scissor Lift		21 00 00 Fire Suppression	Equipment
Man Lift		21 00 00 Fire Suppression	Equipment
Labor		21 00 00 Fire Suppression	Labor
Allowance		21 00 00 Fire Suppression	Other

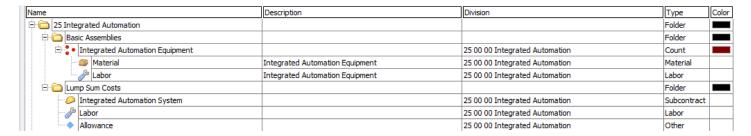
General Contractor – 22 Plumbing

		Description	Division	Туре
22 Plu	mbing			Folder
a Ba	sic Assemblies			Folder
	Plumbing		22 00 00 Plumbing	Area
	Material	Plumbing	22 00 00 Plumbing	Material
		Plumbing	22 00 00 Plumbing	Labor
	PVC Pipe		22 00 00 Plumbing	Linear
	Material	PVC Pipe	22 00 00 Plumbing	Material
		PVC Pipe	22 00 00 Plumbing	Labor
	Copper Pipe		22 00 00 Plumbing	Linear
	Material	Copper Pipe	22 00 00 Plumbing	Material
	Labor	Copper Pipe	22 00 00 Plumbing	Labor
	Toilet		22 00 00 Plumbing	Count
	Material	Toilet	22 00 00 Plumbing	Material
	Labor	Toilet	22 00 00 Plumbing	Labor
- i	Sink		22 00 00 Plumbing	Count
•	Material	Sink	22 00 00 Plumbing	Material
	Labor	Sink	22 00 00 Plumbing	Labor
	Urinal		22 00 00 Plumbing	Count
Τ.	Material	Urinal	22 00 00 Plumbing	Material
	Labor	Urinal	22 00 00 Plumbing	Labor
<u>.</u>	Water Heater		22 00 00 Plumbing	Count
Τ.	Material Material	Water Heater	22 00 00 Plumbing	Material
	Labor	Water Heater	22 00 00 Plumbing	Labor
	Water Softener	water rieute	22 00 00 Plumbing	Count
Ϊ 🐪	Material Material	Water Softener	22 00 00 Plumbing	Material
	Labor	Water Softener	22 00 00 Plumbing	Labor
	Water Cooler	water sorterier	22 00 00 Plumbing	Count
•	Material Material	Water Cooler	22 00 00 Plumbing 22 00 00 Plumbing	Material
	Labor	Water Cooler	22 00 00 Plumbing 22 00 00 Plumbing	Labor
	Drinking Fountain	Water Cooler	22 00 00 Plumbing 22 00 00 Plumbing	Count
	Material	Dainline Countrie		Material
	Labor	Drinking Fountain	22 00 00 Plumbing	Labor
<u>~</u> [•	V	Drinking Fountain	22 00 00 Plumbing	Folder
	dvanced Assemblies		22.00.00.01	
	Cold Water Line		22 00 00 Plumbing	Linear
	1" x 20' PVC SDR 35		22 00 00 Plumbing	Material
1.	Plumbing Labor		22 00 00 Plumbing	Labor
	Waste Water Line		22 00 00 Plumbing	Linear
	4" x 20' PVC SDR 35		22 00 00 Plumbing	Material
1.	Plumbing Labor		22 00 00 Plumbing	Labor
	Hot Water Line		22 00 00 Plumbing	Linear
	4" x 10' Copper Type K		22 00 00 Plumbing	Material
1.	Plumbing Labor		22 00 00 Plumbing	Labor
	Sewer Cleanout		22 00 00 Plumbing	Count
	4" Cleanout		22 00 00 Plumbing	Material
	Plumbing Labor		22 00 00 Plumbing	Labor
	imp Sum Costs			Folder
	Plumbing		22 00 00 Plumbing	Subcontract
8	Labor		22 00 00 Plumbing	Labor
- L	Allowance		22 00 00 Plumbing	Other

General Contractor – 23 HVAC

ame		Description	Division	Туре	Ç
23 HVA	c			Folder	I
⊟ 🛅 Bas	sic Assemblies			Folder	ı
□ 28 INFAC □ Basic Assembles □ Basic Assembles □ Material HVAC 23 00 00 Heating, Vertilating, and Air Conditioning (HVAC) Area					
Ī	Material	HVAC	23 00 00 Heating, Ventilating, and Air Conditioning (HVA	C) Material	Ť
	Labor	HVAC		-	Ť
HVAC In Recta				-	t
		Rectangular Duct		-	۲
				-	+
		rectarigatar bace		-	t
		Pound Duct		-	ť
				-	+
23 HVAC	V	Round Duct		,	+
Market M		Flance	5. 5.	-	+
			2. 2. 2.	,	+
Basic Assemblies HVAC Material Labor Rectangular Duct Material Labor Flex Material Labor Flex Material Labor Trunk Material Labor Furnace Material Labor Furnace Material Labor Trunk Material Labor Furnace Material Labor Furnace Material Labor Furnace Material Labor Furnace Material Labor AC Unit Material Labor Thermostat Material Labor Uvents Material Labor Thermostat Material Labor Uvents Material Labor Thermostat Material Labor Uvents Material Labor Material Mater	V	riex	2. 2. 2.	-	+,
23 HVAC Basic Assemblies HVAC Material Labor Labor Material Labor Material Labor Trunk Material Labor Flex Material Labor Funace Material Labor Trunk Material Labor Trunk Material Labor Trunk Material Labor Material Labor Material Labor Material Labor Material Labor Material Labor Thermostat Material Labor Habor Vents Material Labor Habor H				-	4
	Material Part Continued Part Continu				
Material	5, 5,	-	4		
₽			5. 5.	-	1
			23 00 00 Heating, Ventilating, and Air Conditioning (HVA	-	4
	3 3 HVAC Basic Assemblies HVAC	Furnace	23 00 00 Heating, Ventilating, and Air Conditioning (HVA	C) Labor	1
₽	AC Unit		23 00 00 Heating, Ventilating, and Air Conditioning (HVA	C) Count	
	Material	AC Unit	23 00 00 Heating, Ventilating, and Air Conditioning (HVA	C) Material	
	<i> →</i> Labor	AC Unit	23 00 00 Heating, Ventilating, and Air Conditioning (HVA	C) Labor	
₽	Thermostat		23 00 00 Heating, Ventilating, and Air Conditioning (HVA	C) Count	Τ
	Material	Thermostat	23 00 00 Heating, Ventilating, and Air Conditioning (HVA	C) Material	T
	/ Labor	Thermostat	23 00 00 Heating, Ventilating, and Air Conditioning (HVA	C) Labor	T
	Registers		23 00 00 Heating, Ventilating, and Air Conditioning (HVA	C) Count	T
	Material	Registers	23 00 00 Heating, Ventilating, and Air Conditioning (HVA	C) Material	1
	Labor	Registers	23 00 00 Heating, Ventilating, and Air Conditioning (HVA	C) Labor	Ť
Recta	Vents			-	†
- ·		Vents		-	†
HVAC Mai Lab Lab Lab				*	†
Δ α		12.12	25 55 55 February, February, and Fine Contracting (Fine		+
	Stack Ausembles				
				-	+
				-,	+
			5. 5.	-	+
	2		2. 2. 2.	,	+
			2. 2. 2.	-	+
				-	+
LaF.	<u> </u>		Folder Folder 23 00 00 Heating, Ventilating, and Air Conditioning (HVAC) Area 23 00 00 Heating, Ventilating, and Air Conditioning (HVAC) Alean 23 00 00 Heating, Ventilating, and Air Conditioning (HVAC) Aberial 23 00 00 Heating, Ventilating, and Air Conditioning (HVAC) Labor 23 00 00 Heating, Ventilating, and Air Conditioning (HVAC) Labor 23 00 00 Heating, Ventilating, and Air Conditioning (HVAC) Aberial 23 00 00 Heating, Ventilating, and Air Conditioning (HVAC) Labor 23 00 00 Heating, Ventilating, and Air Conditioning (HVAC) Labor 23 00 00 Heating, Ventilating, and Air Conditioning (HVAC) Labor 23 00 00 Heating, Ventilating, and Air Conditioning (HVAC) Linear 23 00 00 Heating, Ventilating, and Air Conditioning (HVAC) Linear 23 00 00 Heating, Ventilating, and Air Conditioning (HVAC) Linear 23 00 00 Heating, Ventilating, and Air Conditioning (HVAC) Linear 23 00 00 Heating, Ventilating, and Air Conditioning (HVAC) Linear 23 00 00 Heating, Ventilating, and Air Conditioning (HVAC) Linear 23 00 00 Heating, Ventilating, and Air Conditioning (HVAC) Linear 23 00 00 Heating, Ventilating, and Air Conditioning (HVAC) Linear 23 00 00 Heating, Ventilating, and Air Conditioning (HVAC) Linear 23 00 00 Heating, Ventilating, and Air Conditioning (HVAC) Labor 23 00 00 Heating, Ventilating, and Air Conditioning (HVAC) Labor 23 00 00 Heating, Ventilating, and Air Conditioning (HVAC) Labor 23 00 00 Heating, Ventilating, and Air Conditioning (HVAC) Labor 23 00 00 Heating, Ventilating, and Air Conditioning (HVAC) Labor 23 00 00 Heating, Ventilating, and Air Conditioning (HVAC) Labor 23 00 00 Heating, Ventilating, and Air Conditioning (HVAC) Labor 23 00 00 Heating, Ventilating, and Air Conditioning (HVAC) Labor 23 00 00 Heating, Ventilating, and Air Conditioning (HVAC) Labor 23 00 00 Heating, Ventilating, and Air Conditioning (HVAC) Labor 23 00 00 Heating, Ventilating, and Air Conditioning (HVAC) Labor 23 00 00 Heating, Ventilating, and Air Conditioning (HVAC) Labor 23 00 00 Heating, Ventilating, and Air		
		HVAC 23 00 00 Heating, Ventilating, and Air Conditioning (HVAC) 28 00 00 Heating, Ventilating, and Air Conditioning (HVAC) Rectangular Duct 28 00 00 Heating, Ventilating, and Air Conditioning (HVAC) Rectangular Duct 29 00 00 Heating, Ventilating, and Air Conditioning (HVAC) Air Conditioni			
Min La Rectar Regist Rectar				-	4
			5, 5,	7 -1-1-1	4
					1
			23 00 00 Heating, Ventilating, and Air Conditioning (HVA	-,	1
-	Allowance		23 00 00 Heating, Ventilating, and Air Conditioning (HVA	C) Other	

General Contractor – 25 Integrated Automation



General Contractor - 26 Electrical



General Contractor – 26 Electrical -- Continued

	Description	Division	Туре
Single Pole Switch		26 00 00 Electrical	Count
Material	Single Pole Switch	26 00 00 Electrical	Material
Labor	Single Pole Switch	26 00 00 Electrical	Labor
Double Pole Switch		26 00 00 Electrical	Count
Material	Double Pole Switch	26 00 00 Electrical	Material
Labor	Double Pole Switch	26 00 00 Electrical	Labor
Three-Way Switch		26 00 00 Electrical	Count
Material	Three-Way Switch	26 00 00 Electrical	Material
Labor	Three-Way Switch	26 00 00 Electrical	Labor
Four-Way Switch		26 00 00 Electrical	Count
■ Material	Four-Way Switch	26 00 00 Electrical	Material
Labor	Four-Way Switch	26 00 00 Electrical	Labor
Duplex Outlet	,	26 00 00 Electrical	Count
■ Material	Duplex Outlet	26 00 00 Electrical	Material
Labor	Duplex Outlet	26 00 00 Electrical	Labor
Fourplex Outlet	out out	26 00 00 Electrical	Count
Material	Fourplex Outlet	26 00 00 Electrical	Material
Labor	Fourplex Outlet	26 00 00 Electrical	Labor
Data Outlet	I dulpiex dudet	26 00 00 Electrical	Count
Material	Data Outlet	26 00 00 Electrical	Material
Labor	Data Outlet	26 00 00 Electrical	Labor
Telephone Outlet	Data Oddet	26 00 00 Electrical	Count
Material	Telephone Outlet	26 00 00 Electrical	Material
Labor	Telephone Outlet	26 00 00 Electrical	Labor
Panelboard	Telepriorie Oddet	26 00 00 Electrical	Count
Material	Panelboard	26 00 00 Electrical	Material
Labor			
Editor.	Panelboard	26 00 00 Electrical	Labor
Transformer	T (26 00 00 Electrical	Count
Material	Transformer	26 00 00 Electrical	Material
Labor	Transformer	26 00 00 Electrical	Labor
Telephone Terminal Board		26 00 00 Electrical	Count
Material	Telephone Terminal Board	26 00 00 Electrical	Material
Labor	Telephone Terminal Board	26 00 00 Electrical	Labor
Advanced Assemblies			Folder
- Wiring		26 00 00 Electrical	Linear
12 ga. Copper Wire	50' per Roll	26 00 00 Electrical	Material
Wire Install		26 00 00 Electrical	Labor
Duplex Outlet		26 00 00 Electrical	Count
Duplex Receptacle		26 00 00 Electrical	Material
Metal Box - Single Gang		26 00 00 Electrical	Material
Face Plate		26 00 00 Electrical	Material
Outlet Instal		26 00 00 Electrical	Labor
Lump Sum Costs			Folder
Electrical		26 00 00 Electrical	Subcontract
		26 00 00 Electrical	Equipment
<mark>.</mark> ∰ Man Lift		26 00 00 Electrical	Equipment
Labor		26 00 00 Electrical	Labor
Allowance		26 00 00 Electrical	Other

General Contractor – 27 Communications

ame	Description	Division	Type
27 Communications			Folder
Basic Assemblies	Folder Particulation System Pata Communication Pata Pata Communication Pata Pata Pata Communication Pata Pata Pata Pata Pata Pata Pata Pat		
Data Communication System	Folder		
	mmunications Folder		
Second communications Folder			
Audio Video Systems	Assemblies Assembles Area Area		
Material			
Polder P	Labor		
Voice Communication System	Basic Assemblies Folder		
Material			
Labor			
27 Communications Folder	Segment		
Material	Cabling	27 00 00 Communications	Material
	Cabling	27 00 00 Communications	Labor
🗇 🖁 • Data Communication System		27 00 00 Communications	Count
··· 🎒 Material	Data Communication System	27 00 00 Communications	Material
Labor	Data Communication System	27 00 00 Communications	Labor
□ • Voice Communication System		27 00 00 Communications	Count
··· 🎒 Material	Voice Communication System	27 00 00 Communications	Material
Jabor	7 Communications Folder		
⊟ • Audio Video System			
Material	Audio Video System	27 00 00 Communications	Material
	Audio Video System	27 00 00 Communications	Labor
Lump Sum Costs			Folder
		27 00 00 Communications	Subcontract
Communication System		27 00 00 Communications	Subcontract
Labor		27 00 00 Communications	Labor
Allowance		27 00 00 Communications	Other

General Contractor – 28 Electronic Safety and Security

lame	Description	Division	Type
28 Electronic Safety and Security			Folder
28 Electronic Safety and Security Sasic Assemblies			Folder
🖨 👊 Fire Alarm System		28 00 00 Electronic Safety and Security	Area
Material	Fire Alarm System	28 00 00 Electronic Safety and Security	Material
🌽 Labor	Fire Alarm System	28 00 00 Electronic Safety and Security	Labor
Electronic Surveillance System		28 00 00 Electronic Safety and Security	Area
··· 🎒 Material	Electronic Surveillance System	28 00 00 Electronic Safety and Security	Material
	Electronic Surveillance System	28 00 00 Electronic Safety and Security	Labor
🖃 👘 Access Control System		28 00 00 Electronic Safety and Security	Area
	Access Control System	28 00 00 Electronic Safety and Security	Material
Labor	Access Control System	28 00 00 Electronic Safety and Security	Labor
🗇 👘 Intrusion Detection System		28 00 00 Electronic Safety and Security	Area
	Intrusion Detection System	28 00 00 Electronic Safety and Security	Material
Labor	Intrusion Detection System	28 00 00 Electronic Safety and Security	Labor
□ • Access Control Unit		28 00 00 Electronic Safety and Security	Count
	Access Control Unit	28 00 00 Electronic Safety and Security	Material
Labor	Access Control Unit	28 00 00 Electronic Safety and Security	Labor
🖃 🖁 • Video Surveillance Camera		28 00 00 Electronic Safety and Security	Count
	Video Surveillance Camera	28 00 00 Electronic Safety and Security	Material
Labor	Video Surveillance Camera	28 00 00 Electronic Safety and Security	Labor
☐ • Smoke Detector		28 00 00 Electronic Safety and Security	Count
	Smoke Detector	28 00 00 Electronic Safety and Security	Material
	Smoke Detector	28 00 00 Electronic Safety and Security	Labor
☐ • Gas Detector		28 00 00 Electronic Safety and Security	Count
	Gas Detector	28 00 00 Electronic Safety and Security	Material
🎤 Labor	Gas Detector	28 00 00 Electronic Safety and Security	Labor
Lump Sum Costs			Folder
Security System		28 00 00 Electronic Safety and Security	Subcontract
		28 00 00 Electronic Safety and Security	Subcontract
🌽 Labor		28 00 00 Electronic Safety and Security	Labor
Allowance		28 00 00 Electronic Safety and Security	Other

General Contractor – 31 Earthwork

me	Description	Division	Type
31 Earthwork			Folder
□ □ 31 Earthwork □ □ Basic Assemblies □ □ Grading 31 00 00 Earthwork □ □ Material Grading 31 00 00 Earthwork □ □ Material Grading 31 00 00 Earthwork □ □ Excavation 31 00 00 Earthwork □ □ Excavation 31 00 00 Earthwork □ □ Excavation 31 00 00 Earthwork □ □			Folder
Grading		31 00 00 Earthwork	Area
🎒 Material	Grading	31 00 00 Earthwork	Material
Jabor	Grading	31 00 00 Earthwork	Labor
Excavation		31 00 00 Earthwork	Area
··· 📁 Material	Excavation	31 00 00 Earthwork	Material
Labor	Excavation	31 00 00 Earthwork	Labor
Site Clearing		31 00 00 Earthwork	Area
Material	Site Clearing	31 00 00 Earthwork	Material
Labor	Site Clearing	31 00 00 Earthwork	Labor
		31 00 00 Earthwork	Area
··· 📦 Material	Soil Treatment	31 00 00 Earthwork	Material
Labor	Soil Treatment	31 00 00 Earthwork	Labor
Trenching		31 00 00 Earthwork	Linear
Material	Trenching	31 00 00 Earthwork	Material
Labor	Trenching	31 00 00 Earthwork	Labor
⊟		31 00 00 Earthwork	Linear
🚳 Material	Retaining Wall	31 00 00 Earthwork	Material
Labor	Retaining Wall	31 00 00 Earthwork	Labor
Lump Sum Costs			Folder I
Earthwork		31 00 00 Earthwork	Subcontract
Back Hoe		31 00 00 Earthwork	Equipment
Track Hoe		31 00 00 Earthwork	Equipment
Skid Steer		31 00 00 Earthwork	Equipment
Dump Truck		31 00 00 Earthwork	Equipment
Dump Trailer		31 00 00 Earthwork	Equipment
		31 00 00 Earthwork	Labor
Allowance		31 00 00 Earthwork	Other

General Contractor – 32 Exterior Improvements

		Description	Division		Co
	Basic Assemblies Landscaping Material Labor Paving Material Labor Concrete Flatwork Material Labor Aggregate Surfacing Material Labor Sod Material Labor Hydroseed Material Labor Labor Curbing				_
-	_		-		_
	al .		-		_
		Landscaping	-		_
		Description			
	al .	Folder F			
& Labor		Paving	32 00 00 Exterior Improvements	Labor	
32 Exterior Improvements Basic Assemblies Landscaping Landscaping		32 00 00 Exterior Improvements	Area		
- 🕮 Materia	al				
& Labor		Concrete Flatwork	32 00 00 Exterior Improvements	Labor	
Aggregate	Folder Cancerbeles Folder Folder				
- 🥮 Materia	al	Aggregate Surfacing	32 00 00 Exterior Improvements	Material	
🌽 Labor		Aggregate Surfacing	32 00 00 Exterior Improvements	Labor	\top
⊡ in Sod			32 00 00 Exterior Improvements	Area	
■ ■ Materia	al	Sod	32 00 00 Exterior Improvements	Material	
& Labor		Sod	-	Labor	\top
			-		
7		Hydroseed	32 00 00 Exterior Improvements		╅
			·		+
		niyaroseca			
	d	Curbing	·		╅
	1		·		+
		Curbing	·		-
	.i	S:-d			╬
	11				+
		Sidewalk	·		-
	il .		-		+
g case.		Retaining Wall	-		-
			-		-
	al .		-		_
		Curb and Gutter	·		4
	· -		·		
			·		_
	oor	Landscaping	32 00 00 Exterior Improvements	Labor	
Fencing			32 00 00 Exterior Improvements	Linear	
	al	Fencing	32 00 00 Exterior Improvements	Material	
& Labor		Fencing	32 00 00 Exterior Improvements	Labor	
□ 👘 Landsc	aping		32 00 00 Exterior Improvements	Area	
···· ◎ Ma	terial	Landscaping	32 00 00 Exterior Improvements	Material	
	oor	Landscaping	32 00 00 Exterior Improvements	Labor	
□ : • Gate			32 00 00 Exterior Improvements	Count	
- Materia	al	Gate	32 00 00 Exterior Improvements	Material	
Labor		Gate	-	Labor	\top
□ • Plant				Count	
	al	Plant	·		+
			-		+
Tree		1 mile	-		
Materia	d	Tree	·		+
- A Labor	31		·		\perp

General Contractor – 32 Exterior Improvements -- Continued

1		Description	Division	Туре	C
Adv	anced Assemblies			Folder	
Asp	Asphalt Paving w/ Road Base		32 00 00 Exterior Improvements	Area	
1	MD Asphalt		32 00 00 Exterior Improvements	Material	Г
1	Road Base		32 00 00 Exterior Improvements	Material	Г
	Paving Labor		32 00 00 Exterior Improvements	Labor	Г
2	Gravel		32 00 00 Exterior Improvements	Area	
1	1" Gravel		32 00 00 Exterior Improvements	Material	Г
			32 00 00 Exterior Improvements	Labor	Г
	Sod		32 00 00 Exterior Improvements	Area	1
	Sod		32 00 00 Exterior Improvements	Material	Γ
	Topsoil Layer		32 00 00 Exterior Improvements	Material	Γ
	Fertilizer		32 00 00 Exterior Improvements	Material	Γ
			32 00 00 Exterior Improvements	Labor	Γ
_ 🖹 • [5 Gal. Shrub		32 00 00 Exterior Improvements	Count	1
	Shrub	5 Gal Shrub	32 00 00 Exterior Improvements	Material	Γ
R P P P P P P P P P P P P P P P P P P P			32 00 00 Exterior Improvements	Labor	Γ
- 🗀 Lum	p Sum Costs			Folder	ı
···· 🔑 I	Landscaping		32 00 00 Exterior Improvements	Subcontract	Γ
	Paving		32 00 00 Exterior Improvements	Subcontract	Γ
<u></u> -	Track Hoe		32 00 00 Exterior Improvements	Equipment	Γ
···-🆺 I	Mini Ex		32 00 00 Exterior Improvements	Equipment	Γ
···- <u>P</u>	Back Hoe		32 00 00 Exterior Improvements	Equipment	Γ
···- <u>B</u>	Front End Loader		32 00 00 Exterior Improvements	Equipment	Γ
···- <u>🆺</u>	Dump Truck		32 00 00 Exterior Improvements	Equipment	Γ
	Dump Trailer		32 00 00 Exterior Improvements	Equipment	Γ
<i>}</i>	Labor		32 00 00 Exterior Improvements	Labor	Γ
	Allowance		32 00 00 Exterior Improvements	Other	Г

General Contractor – 33 Utilities

33116	Utilities	Description	Division	Type Folder
	Basic Assemblies			Folder
	Storm Drain		33 00 00 Utilities	Segment
71		Storm Drain	33 00 00 Utilities	Material
	Labor	Storm Drain	33 00 00 Utilities	Labor
	Sewer	Storiii Drairi	33 00 00 Utilities	
		Course		Segment
	Material Labor	Sewer	33 00 00 Utilities	Material
4.	<u> </u>	Sewer	33 00 00 Utilities	Labor
T	Water		33 00 00 Utilities	Segment
	Material	Water	33 00 00 Utilities	Material
1.	Labor	Water	33 00 00 Utilities	Labor
41	Gas		33 00 00 Utilities	Segment
	Material	Gas	33 00 00 Utilities	Material
	Labor	Gas	33 00 00 Utilities	Labor
P 15	Power		33 00 00 Utilities	Segment
		Power	33 00 00 Utilities	Material
		Power	33 00 00 Utilities	Labor
₽:	Catch Basin		33 00 00 Utilities	Count
	Material Material	Catch Basin	33 00 00 Utilities	Material
i i	Labor	Catch Basin	33 00 00 Utilities	Labor
	Septic Tank		33 00 00 Utilities	Count
	Material	Septic Tank	33 00 00 Utilities	Material
	Labor	Septic Tank	33 00 00 Utilities	Labor
Ė:	Transformer		33 00 00 Utilities	Count
	Material	Transformer	33 00 00 Utilities	Material
	Labor	Transformer	33 00 00 Utilities	Labor
ė.	• Well		33 00 00 Utilities	Count
	🎒 Material	Well	33 00 00 Utilities	Material
	Labor	Well	33 00 00 Utilities	Labor
ė.	• Fuel Storage Tank		33 00 00 Utilities	Count
Ţ	-	Fuel Storage Tank	33 00 00 Utilities	Material
		Fuel Storage Tank	33 00 00 Utilities	Labor
Ac	Advanced Assemblies			Folder
	4" PVC SDR 35		33 00 00 Utilities	Linear
T	4" x 20' PVC SDR 35		33 00 00 Utilities	Material
	Pipe Laying Labor		33 00 00 Utilities	Labor
<u>.</u>	• 4x4 TEE SCH 40 PVC G x G		33 00 00 Utilities	Count
Τ •	4x4 TEE SCH 40 PVC G x G		33 00 00 Utilities	Material
	Fitting Installation Labor		33 00 00 Utilities	Labor
<u>.</u>	4" Butterfly Valve		33 00 00 Utilities	Count
Ϊ•			33 00 00 Utilities	Material
	── 4" Butterfly Valve		33 00 00 Utilities	Labor
<u>.</u>				
T.	• 4" Cleanout		33 00 00 Utilities	Count
	4" Cleanout		33 00 00 Utilities	
ļ."	Cleanout Install Labor		33 00 00 Utilities	Labor
	10" x10" X 12" Catch Basin		33 00 00 Utilities	Count
	10" x 10" X 12" Catch Basin		33 00 00 Utilities	Material
l -	Catch Basin Install Labor		33 00 00 Utilities	Labor
□	• 48" Manhole		33 00 00 Utilities	Count
	48" Dia. x 36" H Round Base		33 00 00 Utilities	Material
	48" Dia. x 24" H Round Riser		33 00 00 Utilities	Material
	48" Dia. Cone Roof w/ 24" Concentric Opening		33 00 00 Utilities	Material
	24" x 3" Grade Ring		33 00 00 Utilities	Material
	24" Ring and Cover		33 00 00 Utilities	Material
_ !	Manhole Installation Labor		33 00 00 Utilities	Labor
🛅 Lu	Lump Sum Costs			Folder
	Utilties Utilties		33 00 00 Utilities	Subcontra
	Track Hoe		33 00 00 Utilities	Equipmen
	Mini Ex		33 00 00 Utilities	Equipmen
-	Back Hoe		33 00 00 Utilities	Equipmen
	₽ Labor		33 00 00 Utilities	Labor
. 0	Allowance		33 00 00 Utilities	Other

General Contractor – Integrated Advanced Assemblies

Integrate	ed Advanced Assemblies	Description			ᆘ
					+
					\dashv
_	Concrete		02 00 00 Concrete		\dashv
	#4 Rebar				\dashv
	#4 Rebar				\dashv
					\dashv
	Concrete Labor				\dashv
			03 00 00 Concrete		\dashv
			05 00 00 Wood Plastics and Composites		+
	2x6x16'				+
	2x6x16' Pressure Treated				\dashv
					\dashv
	Framing Labor				\dashv
	-		oo oo oo wood, nasacs, ana composics		\dashv
			09 00 00 Finishes		\dashv
	Joint Tape				\dashv
	Joint Compound				\dashv
	Drywall Screws				\dashv
	P Drywall Labor				+
	<u> </u>		09 00 00 Fillishes		\dashv
			00 00 00 Einiches	,,	+
					+
					+
: =			09 00 00 Finishes		\dashv
			07.00.00 Theresal and Maintain Bratastics	-	\dashv
					\dashv
	/		07 00 00 Thermal and Moisture Protection		\dashv
-			00.00.00.5	-	\dashv
	Finish Paint				\dashv
					\dashv
_	Paint Labor		09 00 00 Finishes		\dashv
					+
-		ATT I ADD DO			+
	Concrete				+
	#4 Rebar				\dashv
	1" Gravel				\dashv
	15 mil Vapor Barrier				\dashv
	Concrete Labor	Priced per SQ FT			4
					4
	3/4" OSB T&G				4
	Subfloor Nails/Screws				_
	Subfloor Adhesive	· ·			_
- 6	(W.C.) bHoor I shor	Drigod per CO ET	106 00 00 Wood Plastics and Composites	Labor	_
	11-7/8" TJI Joists	Priced per SQ F1	06 00 00 Wood, Plastics, and Composites	Material	4
	11-7/8" TJI Joists Drywall	Priced per FT	06 00 00 Wood, Plastics, and Composites 09 00 00 Finishes	Assembly	
	11-7/8" TJI Joists	Priced per FT 4' x 12' Sheets	06 00 00 Wood, Plastics, and Composites 09 00 00 Finishes 09 00 00 Finishes	Assembly Material	
	11-7/8" TJI Joists Drywall 1/2" Mold and Moisture Resistant Joint Tape	Priced per FT 4' x 12' Sheets 250' Roll	06 00 00 Wood, Plastics, and Composites 09 00 00 Finishes 09 00 00 Finishes 09 00 00 Finishes	Assembly Material Material	
	11-7/8" TJI Joists Drywall 1/2" Mold and Moisture Resistant Joint Tape Joint Compound	Priced per FT 4' x 12' Sheets	06 00 00 Wood, Plastics, and Composites 09 00 00 Finishes 09 00 00 Finishes 09 00 00 Finishes 09 00 00 Finishes	Assembly Material Material Material	
	11-7/8" TJI Joists Drywall 1/2" Mold and Moisture Resistant Joint Tape Joint Compound Drywall Screws	Priced per FT 4' x 12' Sheets 250' Roll	06 00 00 Wood, Plastics, and Composites 09 00 00 Finishes	Assembly Material Material Material Material	
	11-7/8" TJI Joists Drywall 1/2" Mold and Moisture Resistant Joint Tape Joint Compound Drywall Screws Hanging Labor	Priced per FT 4' x 12' Sheets 250' Roll	06 00 00 Wood, Plastics, and Composites 09 00 00 Finishes	Assembly Material Material Material Material Labor	
	11-7/8" TJI Joists Drywall 1/2" Mold and Moisture Resistant Joint Tape Joint Compound Drywall Screws Hanging Labor Finish Labor	Assembly and the combined in t			
Complete Com	11-7/8" TJI Joists Drywall 1/2" Mold and Moisture Resistant Joint Tape Joint Compound Drywall Screws Hanging Labor Finish Labor	Priced per FT 4' x 12' Sheets 250' Roll	06 00 00 Wood, Plastics, and Composites 09 00 00 Finishes	Assembly Material Material Material Material Labor Labor	
	11-7/8" TJI Joists Drywall 1/2" Mold and Moisture Resistant Joint Tape Joint Compound Drywall Screws Hanging Labor Finish Labor	Priced per FT 4' x 12' Sheets 250' Roll	06 00 00 Wood, Plastics, and Composites 09 00 00 Finishes	Assembly Material Material Material Material Material Labor Labor Assembly	
	11-7/8" TJI Joists Drywall 1/2" Mold and Moisture Resistant Joint Tape Joint Compound Drywall Screws Hanging Labor Finish Labor Flooring Tile Floor Tile Labor	Priced per FT 4' x 12' Sheets 250' Roll	06 00 00 Wood, Plastics, and Composites 09 00 00 Finishes	Assembly Material Material Material Material Labor Labor Assembly Material	
	11-7/8" TJI Joists Drywall 1/2" Mold and Moisture Resistant Joint Tape Joint Compound Drywall Screws Hanging Labor Finish Labor Flooring Tile Floor Tile Labor	Priced per FT 4' x 12' Sheets 250' Roll	06 00 00 Wood, Plastics, and Composites 09 00 00 Finishes	Assembly Material Material Material Material Labor Labor Assembly Material Labor	
	11-7/8" TJI Joists Drywall 1/2" Mold and Moisture Resistant Joint Tape Joint Compound Drywall Screws Hanging Labor Finish Labor Flooring Tile Floor Tile Labor	Priced per FT 4' x 12' Sheets 250' Roll 4.5 Gal Joint Compound	06 00 00 Wood, Plastics, and Composites 09 00 00 Finishes	Assembly Material Material Material Material Labor Labor Assembly Material Labor Assembly Material Assembly	
	11-7/8" TJI Joists Drywall 1/2" Mold and Moisture Resistant Joint Tape Joint Compound Drywall Screws Hanging Labor Finish Labor Flooring Tile Floor Tile Labor Insulation	Priced per FT 4' x 12' Sheets 250' Roll 4.5 Gal Joint Compound	06 00 00 Wood, Plastics, and Composites 09 00 00 Finishes	Assembly Material Material Material Material Labor Labor Assembly Material Labor Assembly Material Material Material Material Material	
	11-7/8" TJI Joists Drywall 1/2" Mold and Moisture Resistant Joint Tape Joint Compound Drywall Screws Hanging Labor Finish Labor Flooring Tile Floor Tile Labor nsulation R-30 Insulation Insulation Labor	Priced per FT 4' x 12' Sheets 250' Roll 4.5 Gal Joint Compound	06 00 00 Wood, Plastics, and Composites 09 00 00 Finishes	Assembly Material Material Material Material Labor Labor Assembly Material Labor Assembly Labor Assembly Labor Assembly Labor	
	11-7/8" TJI Joists Drywall 1/2" Mold and Moisture Resistant Joint Tape Joint Compound Drywall Screws Hanging Labor Finish Labor Flooring Tile Floor Tile Labor nsulation R-30 Insulation Insulation Labor	Priced per FT 4' x 12' Sheets 250' Roll 4. 5 Gal Joint Compound Coverage: 50 Sq Ft	06 00 00 Wood, Plastics, and Composites 09 00 00 Finishes 07 00 00 Finishes 07 00 00 Finishes	Assembly Material Material Material Material Labor Labor Assembly Material Labor Assembly Material Labor Assembly Material Labor	
	11-7/8" TJI Joists Drywall 1/2" Mold and Moisture Resistant Joint Tape Joint Compound Drywall Screws Hanging Labor Finish Labor Flooring Tile Floor Tile Labor nsulation R-30 Insulation Insulation Labor	Priced per FT 4' x 12' Sheets 250' Roll 4. 5 Gal Joint Compound Coverage: 50 Sq Ft 2 Coat(s), 280 SQ FT/Gallon	06 00 00 Wood, Plastics, and Composites 09 00 00 Finishes 07 00 00 Thermal and Moisture Protection 07 00 00 Thermal and Moisture Protection 07 00 00 Thermal and Moisture Protection 09 00 00 Finishes	Assembly Material Material Material Material Labor Labor Assembly Material Labor Assembly Material Labor Assembly Material Labor Assembly Material	